

Carlyle GMS Finance MM CLO 2015-1 LLC Monthly Report as of January 25, 2017

Deal Summary

Contact Information

Trustee: State Street Bank and Trust Company

Name: Daniel Moore

Phone Number: +1 (617) 662-3307

Email Address: dmoore4@statestreet.com

Collateral Manager: Carlyle GMS Investment Management L.L.C.

Rating Agency: Moody's
Rating Agency: Fitch

Critical Dates

Closing Date: June 26, 2015 Effective Date: September 14, 2015 1st Payment Date: October 15, 2015

Payment Schedule: Apr 17th, Jul 17th, Oct 16th, Jan 16th

Investment Period End Date: July 15, 2019

Maturity Date: July 15, 2027 Next Payment Date: April 17, 2017 Determination Date: April 05, 2017

Miscellaneous Information

Original Deal Size: 398,900,000.00
Current Deal Size: 398,900,000.00
Report Calculation Basis: Settlement Date

Issuer Domicile: United States

Base Currency: United States Dollar (USD) **Frequency Switch Event has Occured:** 0

Capital Structure

				Original	Current		Moody	's Credit R	atings	Fitch	Credit Rat	ings				
Tranche	Rule 144 A	Reg S	Currency	Par Amount	Par Amount	Factor	Original	Current	Watch	Original	Current	Watch	Libor	Spread	Coupon	Maturity
Class A-1A Notes	14311HAA5	US14311HAA59	USD	160,000,000.00	160,000,000.00	1.00000	Aaa	Aaa		AAA	AAA		1.02317%	1.85000%	2.87317%	7/15/2027
Class A-1B Notes	14311HAJ6	US14311HAJ68	USD	40,000,000.00	40,000,000.00	1.00000	Aaa	Aaa		AAA	AAA		1.02317%	1.75000%	2.77317%	7/15/2027
Class A-1C Notes	14311HAL1	US14311HAL15	USD	27,000,000.00	27,000,000.00	1.00000	Aaa	Aaa		AAA	AAA		-	-	3.75000%	7/15/2027
Class A-2 Notes	14311HAC1	US14311HAC16	USD	46,000,000.00	46,000,000.00	1.00000	Aa2	Aa2		NR	NR		1.02317%	2.70000%	3.72317%	7/15/2027
PREFERRED INTEREST	14311H503	US14311H5037	USD	125,900,000.00	125,900,000.00	1.00000	NR	NR		NR	NR		-	-	-	7/15/2027
			Total:	398,900,000.00	398,900,000.00											

Limited Access Structured Trust & Analytics

Carlyle GMS Finance MM CLO 2015-1 LLC Monthly Report as of January 25, 2017

Cash Account Balances

Currency	Account Name	Balance
USD	Custodial Account	0.00
	Payment Account	0.00
	Principal Collection Account	1,378,875.93
	Ramp-Up Account	0.00
	Reinvestment Amount Account	0.00
	Revolver Funding Account	0.00
	Expense Reserve Account	0.00
	Interest Collection Account	68,305.90
	Interest Reserve Account	0.00

Collateral Principal Amount

Reinvestment Amount Account	0.00
Principal Proceeds for Unsettled Trades	0.00
Ramp Up Account	0.00
Outstanding Principal Proceeds Account	0.00
Principal Collection Account	1,378,875.93
Defaulted Collateral Obligations	0.00
Aggregate Principal Balance of Collateral Obligations	400,776,813.70

Collateral Summary

Top Ten Issuers *		
Imperial Bag & Paper Co. LLC	11,746,058.97	2.92%
Captive Resources Midco, LLC	11,620,000.00	2.89%
Hummel Station LLC	11.500.000.00	2.86%
Indra Holdings Corp.	11,494,124.92	2.86%
PT Intermediate Holdings III, LLC	9,875,250.00	2.46%
Paradigm Acquisition Corp.	9,850,000.05	2.45%
Access CIG, LLC	9,824,734.76	2.44%
Green Energy Partners/Stonewall LLC	9.800.000.00	2.44%
Derm Growth Partners III, LLC	9,751,000.00	2.42%
DataPipe, Inc.	9,750,196.59	2.42%
* Percentage of the Collateral Principal Amount		
	Total Number of Issuers	61

Fop Ten Moody's Industry Classifications *		
Services: Business (23)	39,835,505.70	9.91%
Healthcare & Pharmaceuticals (15)	34,910,274.23	8.68%
Services: Consumer (24)	25,116,625.74	6.25%
Aerospace & Defense (1)	21,303,330.78	5.30%
Energy: Electricity (11)	21,300,000.00	5.30%
Banking, Finance, Insurance & Real Estate (3)	20,295,000.05	5.05%
Hotel, Gaming & Leisure (17)	19,120,261.35	4.75%
Media: Advertising, Printing & Publishing (18)	17,658,100.95	4.39%
Environmental Industries (13)	17,335,899.12	4.31%
Capital Equipment (5)	17,264,717.05	4.29%

Total Number of Moody's Industry Categories 2

^{*} Percentage of the Collateral Principal Amount

Carlyle GMS Finance MM CLO 2015-1 LLC Monthly Report as of January 25, 2017

Collateral Quality Test Summary

Test Name	Test Result	Threshold	Pass/Fail	Margin	
CQT (i) Minimum Moodys Floating Spread Test	5.76%	5.45% Min	Pass	0.31	
CQT (ii) Minimum Weighted Average Coupon Test	0.00%	7.50% Min	N/A	N/A	There currently are no fixed rate securities
CQT (iii) Maximum Moodys Rating Factor Test	3494	3575 Max	Pass	81	
CQT (iv) Moodys Diversity Test	37	35 Min	Pass	2	
CQT (v) Minimum Weighted Average Moody's Recovery Rate Test	46.0%	45.0% Min	Pass	1.00	
CQT (vi) Maximum Fitch Rating Factor Test	37.66	40.00 Max	Pass	2.34	
CQT (vii) Minimum Weighted Average Fitch Recovery Rate Test	69.30%	64.20% Min	Pass	5.10	
CQT (viii) Minimum Fitch Floating Spread Test	5.76%	5.45% Min	Pass	0.31	
CQT (ix) Weighted Average Life Test	4.29	6.41 Max	Pass	2.12	

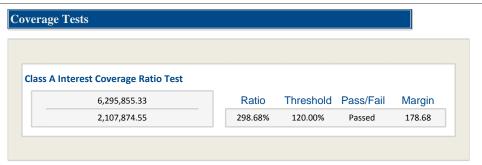
Carlyle GMS Finance MM CLO 2015-1 LLC Monthly Report as of January 25, 2017

Concentration Limitations

Test Name	Test Value	Test Result	Threshold	Pass/Fail	Margin
(i)(a) Senior Secured Loans, Cash and Eligible Investments	378,572,871.45	94.1%	90.0% Min	Passed	4.10
(i)(b)(i) Second Lien Loans	23,582,818.18	5.9%	10.0% Max	Passed	4.10
(i)(b)(ii) Largest Obligor - Second Lien Loan	4,000,000.00	1.0%	1.5% Max	Passed	0.50
(ii) Senior Secured Bonds, Senior Unsecured Bonds and Senior Secured Floating Rate Notes	0.00	0.0%	0.0% Max	Passed	0.00
(iii) 1st Largest Obligor	11,746,058.97	2.9%	3.0% Max	Passed	0.10
(iii) 1st Largest Obligor - DIP Obligations	0.00	0.0%	2.5% Max	Passed	2.50
(iii) 5th Largest Obligor	9,875,250.00	2.5%	3.0% Max	Passed	0.50
(iii) 6th Largest Obligor	9,850,000.05	2.4%	2.5% Max	Passed	0.10
(iv) Collateral Obligations with a Moodys Rating of Caa1 or below	35,076,943.10	8.7%	17.5% Max	Passed	8.80
(v) Collateral Obligations with a Fitch Rating of CCC+ or below	24,969,374.92	6.2%	17.5% Max	Passed	11.30
(vi) Collateral Obligations that pay interest less frequently than quarterly	0.00	0.0%	5.0% Max	Passed	5.00
(vii) Fixed Rate Obligations	0.00	0.0%	5.0% Max	Passed	5.00
(viii) Current Pay Obligations	0.00	0.0%	5.0% Max	Passed	5.00
(ix) DIP Collateral Obligations	0.00	0.0%	5.0% Max	Passed	5.00
(x) Unfunded Delayed Drawdown and Revolving Collateral Obligations	0.00	0.0%	10.0% Max	Passed	10.00
(xi) Deferrable Obligations	0.00	0.0%	5.0% Max	Passed	5.00
(xii) Participation Interests	0.00	0.0%	5.0% Max	Passed	5.00
(xiii) Individual Moody's Counterparty - Participations or LC - Aaa	0.00	0.0%	20.0% Max	Passed	20.00
(xiii) Individual Moody's Counterparty - Participations or LC - Aa1	0.00	0.0%	10.0% Max	Passed	10.00
(xiii) Individual Moody's Counterparty - Participations or LC - Aa2	0.00	0.0%	10.0% Max	Passed	10.00
(xiii) Individual Moody's Counterparty - Participations or LC - Aa3	0.00	0.0%	10.0% Max	Passed	10.00
(xiii) Individual Moody's Counterparty - Participations or LC - A1	0.00	0.0%	5.0% Max	Passed	5.00
(xiii) Individual Moody's Counterparty - Participations or LC - A2 and P-1	0.00	0.0%	5.0% Max	Passed	5.00
(xiii) Individual Moody's Counterparty - Participations or LC - A3 or below	0.00	0.0%	0.0% Max	Passed	0.00
(xiii) Aggregate Moody's Counterparty - Participations or LC - Aaa	0.00	0.0%	20.0% Max	Passed	20.00
(xiii) Aggregate Moody's Counterparty - Participations or LC - Aa1	0.00	0.0%	20.0% Max	Passed	20.00
(xiii) Aggregate Moody's Counterparty - Participations or LC - Aa2	0.00	0.0%	20.0% Max	Passed	20.00
(xiii) Aggregate Moody's Counterparty - Participations or LC - Aa3	0.00	0.0%	15.0% Max	Passed	15.00
(xiii) Aggregate Moody's Counterparty - Participations or LC - A1	0.00	0.0%	10.0% Max	Passed	10.00
(xiii) Aggregate Moody's Counterparty - Participations or LC - A2 and P-1	0.00	0.0%	5.0% Max	Passed	5.00
(xiii) Aggregate Moody's Counterparty - Participations or LC - A3 or below	0.00	0.0%	0.0% Max	Passed	0.00
(xiv) Third Party Credit Exposure	0.00	0.0%	20.0% Max	Passed	20.00
(xiv) Individual S&P Counterparty - Participations or LC - AAA	0.00	0.0%	20.0% Max	Passed	20.00
(xiv) Individual S&P Counterparty - Participations or LC - AA+	0.00	0.0%	10.0% Max	Passed	10.00

4

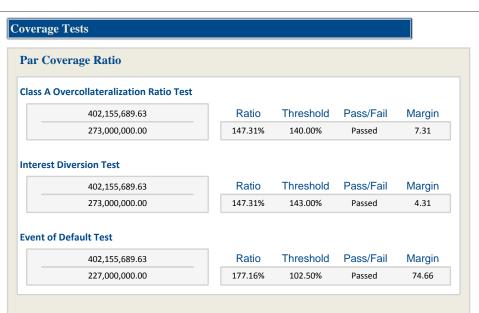
Took Nome	Took Value	Took Daniel	Thuseles	Deec /Fall	Marrier
Test Name	Test Value	Test Result	Threshold	Pass/Fail	Margin
(xiv) Individual S&P Counterparty - Participations or LC - AA	0.00	0.0%	10.0% Max	Passed	10.00
(xiv) Individual S&P Counterparty - Participations or LC - AA-	0.00	0.0%	10.0% Max	Passed	10.00
(xiv) Individual S&P Counterparty - Participations or LC - A+	0.00	0.0%	5.0% Max	Passed	5.00
(xiv) Individual S&P Counterparty - Participations or LC - A	0.00	0.0%	5.0% Max	Passed	5.00
(xiv) Individual S&P Counterparty - Participations or LC - A- or lower	0.00	0.0%	0.0% Max	Passed	0.00
(xiv) Aggregate S&P Counterparty - Participations or LC - AAA	0.00	0.0%	20.0% Max	Passed	20.00
(xiv) Aggregate S&P Counterparty - Participations or LC - AA+	0.00	0.0%	10.0% Max	Passed	10.00
(xiv) Aggregate S&P Counterparty - Participations or LC - AA	0.00	0.0%	10.0% Max	Passed	10.00
(xiv) Aggregate S&P Counterparty - Participations or LC - AA-	0.00	0.0%	10.0% Max	Passed	10.00
(xiv) Aggregate S&P Counterparty - Participations or LC - A+	0.00	0.0%	5.0% Max	Passed	5.00
(xiv) Aggregate S&P Counterparty - Participations or LC - A	0.00	0.0%	5.0% Max	Passed	5.00
(xiv) Aggregate S&P Counterparty - Participations or LC - A- or lower	0.00	0.0%	0.0% Max	Passed	0.00
(xv) Collateral Obligations with a Moodys Rating or a Moodys Default Probability Rating derived from an S&P Rating	21,300,000.00	5.3%	10.0% Max	Passed	4.70
(xvi)(a) Non-Emerging Market Obligors	400,776,813.70	100.0%	100.0% Min	Passed	0.00
(xvi)(b) All countries (in the aggregate) other than the United States	7,096,984.76	1.8%	20.0% Max	Passed	18.20
(xvi)(b) Canada	0.00	0.0%	15.0% Max	Passed	15.00
(xvi)(b) Other countries than US and Canada	7,096,984.76	1.8%	10.0% Max	Passed	8.20
(xvi)(b) Any individual Group I Country other than Australia or New Zealand	0.00	0.0%	10.0% Max	Passed	10.00
(xvi)(b) All Group II Countries in the aggregate	0.00	0.0%	7.5% Max	Passed	7.50
(xvi)(b) Any individual Group II Country	0.00	0.0%	5.0% Max	Passed	5.00
(xvi)(b) All Group III Countries in the aggregate	7,096,984.76	1.8%	7.5% Max	Passed	5.70
(xvi)(b) All Group II Countries and Group III Countries in the aggregate	7,096,984.76	1.8%	12.0% Max	Passed	10.20
(xvi)(b) Tax Jurisdictions in the aggregate	0.00	0.0%	5.0% Max	Passed	5.00
(xvi)(b) Any individual country other than the US, the UK, Canada, the Netherlands, any Group II or Group III Country	0.00	0.0%	3.0% Max	Passed	3.00
(xvi)(b) Greece, Ireland, Italy, Portugal and Spain in the aggregate	0.00	0.0%	0.0% Max	Passed	0.00
(xvii) 1st Largest Moody's Industry	39,835,505.70	9.9%	20.0% Max	Passed	10.10
(xvii) 2nd Largest Moody's Industry	34,910,274.23	8.7%	17.5% Max	Passed	8.80
(xvii) 3rd Largest Moody's Industry	25,116,625.74	6.2%	15.0% Max	Passed	8.80
(xvii) 4th Largest Moody's Industry	21,303,330.78	5.3%	12.5% Max	Passed	7.20
(xviii) LC Commitment Amount under Letter of Credit Reimbursement Obligations	0.00	0.0%	0.0% Max	Passed	0.00
(xix) Bridge Loans	0.00	0.0%	0.0% Max	Passed	0.00
(xx) Broadly Syndicated Cov-Lite Loans	0.00	0.0%	25.0% Max	Passed	25.00
(xxi) Middle Market Cov-Lite Loans	0.00	0.0%	10.0% Max	Passed	10.00
(xxii) Step-Up Obligations	0.00	0.0%	0.0% Max	Passed	0.00
(xxiii) Step-Down Obligations	0.00	0.0%	0.0% Max	Passed	0.00
(xxiv) Obligations that are part of a credit facility greater than U.S.\$500,000,000	7,335,595.15	1.8%	25.0% Max	Passed	23.20

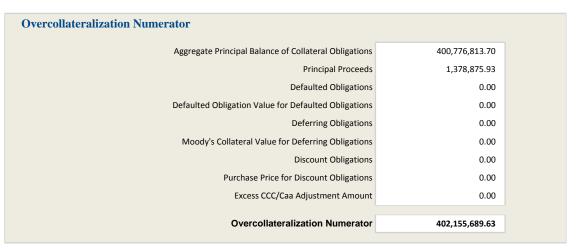


Accrued	Running
Interest	Total
1,149,268.00	1,149,268.00
277,317.00	1,426,585.00
253,125.00	1,679,710.00
428,164.55	2,107,874.55
2,107,874.55	
	1,149,268.00 277,317.00 253,125.00 428,164.55

Cash Collections		
Interest Collection Account		68,305.90
Interest Outstanding		7,892.18
Expense Reserve Account		0.00
Interest Reserve Account		0.00
	Total Cash Collections	76,198.08
Projected Interest		
Projected Interest		6,440,565.44
	Total Projected Interest	6,440,565.44
Expenses		
Administrative Expenses		(220,908.19
	Total Expenses	(220,908.19)
	nterest Coverage Amount	6,295,855.33

Carlyle GMS Finance MM CLO 2015-1 LLC Monthly Report as of January 25, 2017





Overcollateralization	Denomin	ator Details			
Tranche		Notes Outstanding	Deferred Amount	Outstanding Less Deferred	Total
Class A-1A Notes		160,000,000.00	0.00	160,000,000.00	160,000,000.00
Class A-1B Notes		40,000,000.00	0.00	40,000,000.00	200,000,000.00
Class A-1C Notes		27,000,000.00	0.00	27,000,000.00	227,000,000.00
Class A-2 Notes		46,000,000.00	0.00	46,000,000.00	273,000,000.00
	Total:	273,000,000.00	0.00	273,000,000.00	

Limited Access 7 Structured Trust & Analytics

Carlyle GMS Finance MM CLO 2015-1 LLC Monthly Report as of January 25, 2017

Principal Balance A	djustment	Comparison
---------------------	-----------	------------

Principal Principal
Issuer Name Facility Name / Ticker Balance Balance Adjustment Default Current Pay CCC/Caa1 Excess Discount PIK

There currently are no OC Haircuts to apply

Carlyle GMS Finance MM CLO 2015-1 LLC Monthly Report as of January 25, 2017

~ ^ -		~		
Defaul	ted	Obl	ioati	one
Delau	ıcu	On	IZau	OILO

								Applicable	
			Commitment	Principal	Market	Moody's	S&P	Collateral	Date of
Issuer Name	Facility Name / Ticker	Asset ID	Amount	Balance	Price	Recovery Rate	Recovery Rate	Amount	Default

There currently are no Defaulted Obligations

Carlyle GMS Finance MM CLO 2015-1 LLC Monthly Report as of January 25, 2017

Caa1 Collateral Obligations

Issuer Name	Facility Name / Ticker	Par Balance Deal Currency	Principal Balance	Caa1 Excess	Market Value of Excess	Moody's Rating	Fitch Rating
EIP Merger Sub, LLC	Term Loan	500,000.00	500,000.00	0.00	0.00	**	**
Atlantis Acquisitions Corporation	2nd Lien Term Loan	3,600,000.00	3,600,000.00	0.00	0.00	**	**
Watchfire Enterprises, Inc.	2nd Lien Term Loan	3,600,000.00	3,600,000.00	0.00	0.00	**	**
Indra Holdings Corp.	Term Loan B	11,494,124.92	11,494,124.92	0.00	0.00	Caa2	CCC
Jazz Acquisition, Inc.	2nd Lien Term Loan	3,600,000.00	3,600,000.00	0.00	0.00	Caa3	CCC+
Drew Marine Partners L.P.	2nd Lien Term Loan	4,000,000.00	4,000,000.00	0.00	0.00	Caa1	В
AmeriLife Group, LLC	2nd Lien Term Loan	500,000.00	500,000.00	0.00	0.00	Caa2	B-
Charter NEX US Holdings, Inc.	2nd Lien Term Loan	2,661,818.18	2,661,818.18	0.00	0.00	Caa1	В
Institutional Shareholder Services Inc.	2nd Lien Term Loan	3,600,000.00	3,600,000.00	0.00	0.00	Caa2	B-
Confie Seguros Holding II Co.	2nd Lien Term Loan	375,000.00	375,000.00	0.00	0.00	Caa2	B-
Berlin Packaging LLC	2014 2nd Lien Term Loan	1,146,000.00	1,146,000.00	0.00	0.00	Caa2	B-
		Caa1 Basket Total:	35,076,943.10	0.00	0.00		
		Caa1 Basket Threshold: Caa1 Excess:	70,377,245.69 0.00				
		Caa1 Excess Weighted Avg. Mkt. Value:	0.00				
		Caa1 Excess less Haircut:	0.00				

Limited Access 10 Structured Trust & Analytics

Carlyle GMS Finance MM CLO 2015-1 LLC Monthly Report as of January 25, 2017

CCC+ Collateral Obligations

Issuer Name	Facility Name / Ticker	Par Balance Deal Currency	Principal Balance	Market Price	CCC+ Excess	Market Value of Excess	Fitch Rating
PT Intermediate Holdings III, LLC	Term Loan	9,875,250.00	9,875,250.00	0.00000	0.00	0.00	**
Indra Holdings Corp.	Term Loan B	11,494,124.92	11,494,124.92	65.13300	0.00	0.00	CCC
Jazz Acquisition, Inc.	2nd Lien Term Loan	3,600,000.00	3,600,000.00	88.43800	0.00	0.00	CCC+
		CCC+ Basket Total:	24,969,374.92		0.00	0.00	
		CCC+ Basket Threshold:	70,377,245.69				
		CCC+ Excess:	0.00				
		CCC+ Excess Weighted Avg. Mkt. Value:	0.00				
		CCC+ Excess less Haircut:	0.00			*	* - Not publicly rated

11 Structured Trust & Analytics

Carlyle GMS Finance MM CLO 2015-1 LLC Monthly Report as of January 25, 2017

Current Pay Obligations

Limited Access

Issuer Name Facility Name / Ticker Asset ID Principal Balance Rec. Rate Price Amount

There currently are no Current Pay Obligations.

12

Structured Trust & Analytics

Carlyle GMS Finance MM CLO 2015-1 LLC Monthly Report as of January 25, 2017

Cov-Lite Loans

			Principal
Issuer Name	Facility Name / Ticker	Asset ID	Balance

There currently are no Cov-Lite Loans

Limited Access 13 Structured Trust & Analytics

Carlyle GMS Finance MM CLO 2015-1 LLC Monthly Report as of January 25, 2017

Settled Trades - Purchases settled bety	ween 1/5/2017 and 1/25/2017						
Issuer Name	Facility / Issue Name	Principal Balance	Price	Purchase Cost	Trade Date	Settlement Date	Purchased from Affiliate
AmeriLife Group, LLC	2nd Lien Term Loan	500,000.00	96.04000	480,200.00	01/06/2017	01/18/2017	Yes
BAART Programs, Inc.	Term Loan	4,000,000.00	101.72000	4,068,800.00	01/06/2017	01/18/2017	Yes
EIP Merger Sub, LLC	Term Loan	500,000.00	97.86000	489,300.00	01/06/2017	01/18/2017	Yes
PPT Management, LLC	1st Lien Term Loan	4,000,000.00	99.67000	3,986,800.00	01/06/2017	01/18/2017	Yes
Confie Seguros Holding II Co.	2nd Lien Term Loan	500,000.00	99.32000	496,600.00	01/06/2017	01/19/2017	Yes
Tweddle Group, Inc.	2016 Term Loan	3,000,000.00	99.47000	2,984,100.00	01/06/2017	01/20/2017	Yes
Metrogistics LLC	Term Loan	4,000,000.00	99.30000	3,972,000.00	01/04/2017	01/24/2017	Yes
	Total Settled Purchases:	16,500,000.00		16,477,800.00			

Limited Access 14 Structured Trust & Analytics

Carlyle GMS Finance MM CLO 2015-1 LLC Monthly Report as of January 25, 2017

Settled Trades - Sales settled between 1/5/2017 and 1/25/2017								
Issuer Name	Facility / Issue Name	Principal Balance	Price	Sale Proceeds	Trade Date	Settlement Date	Sold to Affiliate	Reason For Sale
Confie Seguros Holding II Co.	2nd Lien Term Loan	125,000.00	99.25000	124,062.50	01/10/2017	01/24/2017	No	Discretionary Sale
	Total Settled Sales:	125,000.00		124,062.50				

15 Structured Trust & Analytics Limited Access

Moody's Industry Concentration		
Industry Classification	Issuer Name	Principal Balance
Aerospace & Defense (1)	National Technical Systems, Inc.	7,730,235.59
Principal Balance: 21,303,330.78 (5.30% CPA)	Vencore, Inc.	6,373,095.19
	Atlantis Acquisitions Corporation	3,600,000.00
	Jazz Acquisition, Inc.	3,600,000.00
	S	6 242 746 22
Automotive (2) Principal Balance: 9,815,016.75 (2.44% CPA)	Dent Wizard International Corporation	6,313,746.99
Fillicipal balance. 9,013,010.73 (2.447/0 CFA)	Truckpro, Inc.	2,538,769.80
	U.S. Farathane, LLC	962,499.96
Banking, Finance, Insurance & Real Estate (3)	Captive Resources Midco, LLC	11,620,000.00
Principal Balance: 20,295,000.05 (5.05% CPA)	GENEX Holdings Inc.	4,200,000.05
	Institutional Shareholder Services Inc.	3,600,000.00
	AmeriLife Group, LLC	500,000.00
	Confie Seguros Holding II Co.	375,000.00
	fi. 1 1 1 5 0 1 1	0.475.250.00
Beverage, Food & Tobacco (4) Principal Balance: 9,476,250.00 (2.36% CPA)	Fleischmann's Vinegar Company, Inc.	9,476,250.00
Fillicipal balance. 9,470,230.00 (2.30% CFA)		
Capital Equipment (5)	Winchester Electronics Corporation	9,476,190.48
Principal Balance: 17,264,717.05 (4.29% CPA)	FCX Performance, Inc.	7,788,526.57
Chemicals, Plastics, & Rubber (6)	Drew Marine Partners L.P.	4,000,000.00
Principal Balance: 6,661,818.18 (1.66% CPA)	Charter NEX US Holdings, Inc.	2,661,818.18
Construction & Building (7)	Colony Hardware Corporation	5,939,999.72
Principal Balance: 11,765,517.51 (2.93% CPA)	Brooks Equipment Company, LLC	5,825,517.79

Industry Classification	Issuer Name	Principal Balance
Consumer goods: Durable (9)	Audax AAMP Holdings	7,291,036.26
Consumer goods: Durable (8) Principal Balance: 13,133,010.50 (3.27% CPA)	Zest Holdings LLC	5,841,974.24
	200110188890 220	5,6 12,5 / 112 1
Consumer goods: Non-durable (9)	Indra Holdings Corp.	11,494,124.92
Principal Balance: 14,084,989.02 (3.50% CPA)	Topps Company, Inc. (The)	2,590,864.10
Containers, Packaging & Glass (10)	Alpha Packaging, Inc	7,938,931.31
Principal Balance: 15,757,539.60 (3.92% CPA)	Pelican Products, Inc.	6,672,608.29
	Berlin Packaging LLC	1,146,000.00
	Hummel Station LLC	11,500,000.00
Energy: Electricity (11) Principal Balance: 21,300,000.00 (5.30% CPA)	Green Energy Partners/Stonewall LLC	9,800,000.00
	Green Energy Farthers/Stonewall Ecc	3,500,000.00
Energy: Oil & Gas (12)	NES Global Talent Limited	7,480,519.48
Principal Balance: 7,480,519.48 (1.86% CPA)		
Environmental Industries (13)	QW Holding Corporation	9,476,250.00
Principal Balance: 17,335,899.12 (4.31% CPA)	PSC Industrial Holdings Corp.	7,859,649.12
	Imperial Bag & Paper Co. LLC	11,746,058.97
Forest Products & Paper (14) Principal Balance: 11,746,058.97 (2.92% CPA)	Imperial bag & Paper CO. EEC	11,740,036.97
, , , , , , , , , , , , , , , , , , , ,		
Healthcare & Pharmaceuticals (15)	Derm Growth Partners III, LLC	9,751,000.00
Principal Balance: 34,910,274.23 (8.68% CPA)	Advanced Instruments, LLC	9,500,000.00
	Greenway Medical Technologies, Inc.	7,659,274.23
	BAART Programs, Inc.	4,000,000.00
	PPT Management, LLC	4,000,000.00
High Tech Industries (16)	Global Software, LLC	8,081,666.66
Principal Balance: 8,081,666.66 (2.01% CPA)		

Industry Classification	Issuer Name	Principal Balance
	SI MALE S US	0.544.044.05
Hotel, Gaming & Leisure (17)	Plano Molding Company, LLC	9,644,011.36
Principal Balance: 19,120,261.35 (4.75% CPA)	Direct Travel, Inc.	9,476,249.99
Andrea Advantation Delinities (2. Deliliblica (4.0)	Teaching Strategies LLC	7,172,350.95
Media: Advertising, Printing & Publishing (18) Principal Balance: 17,658,100.95 (4.39% CPA)	Tweddle Group, Inc.	5,000,000.00
(,	Watchfire Enterprises, Inc.	3,600,000.00
	Imagine! Print Solutions, Inc.	1,885,750.00
	imagine: i fine solutions, inc.	1,005,750.00
Metals & Mining (21)	EP Minerals, LLC	7,879,093.20
Principal Balance: 7,879,093.20 (1.96% CPA)		
Retail (22)	Jackson Hewitt Inc.	3,728,117.65
Principal Balance: 3,728,117.65 (0.93% CPA)		
	Paradigm Acquisition Corp.	9,850,000.05
Services: Business (23) Principal Balance: 39,835,505.70 (9.91% CPA)	Access CIG, LLC	9,824,734.76
· · · · · · · · · · · · · · · · · · ·	Vistage Worldwide, Inc	9,585,661.13
	Violin Finco S.a.r.l.	7,096,984.76
	Logan's Linens	3,478,125.00
		7, 7,
Services: Consumer (24)	Vetcor Professional Practices LLC	9,688,072.03
Principal Balance: 25,116,625.74 (6.25% CPA)	Central Security Group, Inc.	7,859,649.12
	Oncourse Learning Corporation	7,568,904.59
Telecommunications (26)	DataPipe, Inc.	9,750,196.59
Principal Balance: 12,845,478.04 (3.19% CPA)	Anaren, Inc.	2,595,281.45
	EIP Merger Sub, LLC	500,000.00
T (27)	Capstone Logistics, LLC	7,830,523.17
Transportation: Cargo (27) Principal Balance: 14,830,523.17 (3.69% CPA)	Metrogistics LLC	7,000,000.00
11110par balance: 14,000,023.17 (3.00% CFA)	INIERI OBISTICS ELC	7,000,000.00

Carlyle GMS Finance MM CLO 2015-1 LLC Monthly Report as of January 25, 2017

Industry Classification	Issuer Name	Principal Balance
Transportation: Consumer (28)	T2 Systems, Inc.	9,476,250.00
Principal Balance: 9,476,250.00 (2.36% CPA) Wholesale (32)	PT Intermediate Holdings III, LLC	9,875,250.00
Principal Balance: 9,875,250.00 (2.46% CPA)		3,013,1233.00

19

Outlook: **

Watch: ** Outlook: **

Capstone Logistics, LLC Watch: Watch - Neutral Outlook: Outlook - No Outlook

Captive Resources Midco, LLC

Term Loan B

Term Loan

LX141184

Carlyle GMS Finance MM CLO 2015-1 LLC Monthly Report as of January 25, 2017

Ratings Detail AAA Recovery **Issuer Name Facility Name** Asset ID **Principal Balance** Fitch Rating Recovery Rate Rating Watch Access CIG, LLC 1st Lien Term Loan LX141416 9,824,734.76 B-80 Watch: Watch - Neutral Outlook: Outlook - No Outlook ** ** ** LX156721 Advanced Instruments, LLC Term Loan 9,500,000.00 Watch: ** Outlook: ** ** ** ** LX137387 Term Loan B2 7,938,931.31 Alpha Packaging, Inc Watch: ** Outlook: ** AmeriLife Group, LLC 2nd Lien Term Loan LX145299 500,000.00 B-20 Watch: Outlook: Outlook - No Outlook 1st Lien Term Loan LX135312 2,595,281.45 B-80 Anaren, Inc. Watch: Watch - Neutral Outlook: Outlook - No Outlook ** ** ** 2nd Lien Term Loan LX151117 3,600,000.00 **Atlantis Acquisitions Corporation**

Watch: ** Outlook: **						
Audax AAMP Holdings	Term Loan		7,291,036.26	**	**	**
Watch: ** Outlook: **						
BAART Programs, Inc.	Term Loan	LX149746	4,000,000.00	**	**	**
Watch: ** Outlook: **						
Berlin Packaging LLC	2014 2nd Lien Term Loan	LX141075	1,146,000.00	B-	20	
Watch: Watch - Neutral Outlook: Outlook - No Outlook						
Brooks Equipment Company, LLC	Term Loan A	LX140761	5,825,517.79	**	**	**
Watch: **						

7,830,523.17

11,620,000.00

20

B-

**

80

**

**

Carlyle GMS Finance MM CLO 2015-1 LLC Monthly Report as of January 25, 2017

Issuer Name	Facility Name	Asset ID	Principal Balance	Fitch Rating	AAA Recovery Rate	Recovery Rating	Watch
Central Security Group, Inc.	1st Lien Term Loan	LX140960	7,859,649.12	B-	80		
Watch: Watch - Neutral Outlook: Outlook - No Outlook							
Charter NEX US Holdings, Inc.	2nd Lien Term Loan	LX142971	2,661,818.18	В	20		
Watch: Watch - Neutral Outlook: Outlook - No Outlook							
Colony Hardware Corporation	Term Loan	LX148820	5,939,999.72	**	**		**
Watch: ** Outlook: **							
Confie Seguros Holding II Co.	2nd Lien Term Loan	LX126494	375,000.00	B-	20		
Watch: Outlook: Outlook - No Outlook							
DataPipe, Inc.	1st Lien Term Loan	LX128590	9,750,196.59	B-	80		
Watch: Outlook: Outlook - No Outlook							
Dent Wizard International Corporation	Term Loan	LX144637	6,313,746.99	**	**		**
Watch: ** Outlook: **							
Derm Growth Partners III, LLC	Term Loan	LX153255	9,751,000.00	**	**		**
Watch: ** Outlook: **							
Direct Travel, Inc.	2016 Term Loan		9,476,249.99	**	**		**
Watch: ** Outlook: **							
Drew Marine Partners L.P.	2nd Lien Term Loan	LX133615	4,000,000.00	В	20		
Watch: Outlook: Outlook - No Outlook							
EIP Merger Sub, LLC	Term Loan		500,000.00	**	**		**
Watch: ** Outlook: **							
EP Minerals, LLC	1st Lien Term Loan	LX139754	7,879,093.20	B-	80		
Watch: Watch - Neutral Outlook: Outlook - No Outlook							
FCX Performance, Inc.	New Term Loan	LX140004	7,788,526.57	**	**		**
Watch: ** Outlook: **							

21 Structured Trust & Analytics Limited Access

Issuer Name	Facility Name	Asset ID	Principal Balance	Fitch Rating	AAA Recovery Rate	Recovery Rating	Watch
Fleischmann's Vinegar Company, Inc.	Term Loan	LX155541	9,476,250.00	**	**		**
Watch: ** Outlook: **							
GENEX Holdings Inc.	New 1st Lien Term Loan	LX137309	4,200,000.05	B-	80		
Watch: Watch - Neutral Outlook: Outlook - No Outlook							
Global Software, LLC	Term Loan		8,081,666.66	**	**		**
Watch: ** Outlook: **							
Green Energy Partners/Stonewall LLC	Term Loan B1	LX141960	8,300,000.00	BB-	80		
Watch: Watch - Neutral Outlook: Outlook - No Outlook	Delayed Draw Term Loan B2	LX141961	1,500,000.00	BB-	80		
Greenway Medical Technologies, Inc.	1st Lien Term Loan	LX133320	7,659,274.23	B-	80		
Watch: Watch - Neutral Outlook: Outlook - No Outlook							
Hummel Station LLC	Construction Term Loan	LX148133	11,500,000.00	BB-	80		
Watch: Watch - Neutral Outlook: Outlook - No Outlook							
Imagine! Print Solutions, Inc.	Term Loan B	LX151480	1,885,750.00	В	80		
Watch: Outlook: Outlook - No Outlook							
Imperial Bag & Paper Co. LLC	1st Lien Term Loan		10,748,571.53	**	**		**
Watch: ** Outlook: **	Delayed Draw Term Loan		997,487.44	**	**		**
Indra Holdings Corp.	Term Loan B	LX136854	11,494,124.92	ссс	80		
Watch: Watch - Neutral Outlook: Outlook - Stable							
Institutional Shareholder Services Inc.	2nd Lien Term Loan	LX136827	3,600,000.00	B-	20		
Watch: Watch - Neutral Outlook: Outlook - No Outlook							
Jackson Hewitt Inc.	Term Loan B	LX145594	3,728,117.65	В	80		
Watch: Watch - Neutral Outlook: Outlook - No Outlook							
Jazz Acquisition, Inc.	2nd Lien Term Loan	LX138064	3,600,000.00	CCC+	20		
Watch: Watch - Neutral Outlook: Outlook - No Outlook							

Issuer Name	Facility Name	Asset ID	Principal Balance	Fitch Rating	AAA Recovery Rate	Recovery Rating	Watch
Logan's Linens Watch: ** Outlook: **	Term Loan		3,478,125.00	**	**		**
Metrogistics LLC Watch: ** Outlook: **	Term Loan	LX155512	7,000,000.00	**	**		**
National Technical Systems, Inc. Watch: ** Outlook: **	2015 Term Loan	LX145294	7,730,235.59	**	**		**
NES Global Talent Limited Watch: ** Outlook: **	1st Lien Term Loan	LX132471	7,480,519.48	**	**		**
Oncourse Learning Corporation Watch: ** Outlook: **	Term Loan	LX155239	7,568,904.59	**	**		**
Paradigm Acquisition Corp. Watch: Outlook: Outlook - No Outlook	Term Loan	LX144594	9,850,000.05	В-	80		
Pelican Products, Inc. Watch: ** Outlook: **	2020 Term Loan	LX136200	6,672,608.29	**	**		**
Plano Molding Company, LLC Watch: ** Outlook: **	2015 Term Loan	LX144720	9,644,011.36	**	**		**
PPT Management, LLC Watch: ** Outlook: **	1st Lien Term Loan	LX158294	4,000,000.00	**	**		**
PSC Industrial Holdings Corp. Watch: Watch - Neutral Outlook: Outlook - No Outlook	Term Loan	LX142214	7,859,649.12	В-	80		
PT Intermediate Holdings III, LLC Watch: ** Outlook: **	Term Loan	LX154143	9,875,250.00	**	**		**
QW Holding Corporation Watch: ** Outlook: **	1st Lien Term Loan		9,476,250.00	**	**		**

Issuer Name	Facility Name	Asset ID	Principal Balance	Fitch Rating	AAA Recovery Rate	Recovery Rating Watch
T2 Systems, Inc.	US Term Loan		9,476,250.00	**	**	**
Watch: ** Outlook: **						
Teaching Strategies LLC	Term Loan B	LX144374	7,172,350.95	**	**	**
Watch: ** Outlook: **						
Topps Company, Inc. (The)	New Term Loan	LX132658	2,590,864.10	В	80	
Watch: Watch - Neutral Outlook: Outlook - No Outlook						
Truckpro, Inc.	New Term Loan	LX131867	2,538,769.80	**	**	**
Watch: ** Outlook: **						
Tweddle Group, Inc.	2016 Term Loan	LX155528	5,000,000.00	В	80	
Watch: Outlook: Outlook - No Outlook						
U.S. Farathane, LLC	Term Loan B2	LX152817	962,499.96	В	80	
Watch: Watch - Neutral Outlook: Outlook - No Outlook						
Vencore, Inc.	1st Lien Term Loan	LX137131	6,373,095.19	В-	80	
Watch: Watch - Neutral Outlook: Outlook - No Outlook						
Vetcor Professional Practices LLC	Term Loan	LX146922	6,895,119.81	**	**	**
Watch: ** Outlook: **	Delayed Draw Term Loan 1	LX146929	1,987,042.22	**	**	**
	Delayed Draw Term Loan 2		805,910.00	**	**	**
Violin Finco S.a.r.l.	USD Term Loan B	LX134093	7,096,984.76	**	**	**
Watch: ** Outlook: **						
Vistage Worldwide, Inc	Term Loan B	LX146755	9,585,661.13	В	80	
Watch: Watch - Neutral Outlook: Outlook - No Outlook						
Watchfire Enterprises, Inc.	2nd Lien Term Loan	LX132904	3,600,000.00	**	**	**
Watch: ** Outlook: **						
Winchester Electronics Corporation	Term Loan	LX155519	9,476,190.48	**	**	**
Watch: ** Outlook: **						

Carlyle GMS Finance MM CLO 2015-1 LLC Monthly Report as of January 25, 2017

Issuer Name	Facility Name	Asset ID	Principal Balance	Fitch Rating	AAA Recovery Rate	Recovery Rating	Watch
Zest Holdings LLC	New Term Loan	LX140041	5,841,974.24	B-	80		
Watch: Watch - Neutral							

Limited Access 25
Structured Trust & Analytics

Carlyle GMS Finance MM CLO 2015-1 LLC Monthly Report as of January 25, 2017

Ratings Detail

Issuer Name	Facility Name / Ticker	Asset ID	Principal Balance	Moody's Default Probability Rating	Moody's Rating	Issuer Watch/Outlook	Recovery Rate	Rating Factor
Access CIG, LLC	1st Lien Term Loan	LX141416	9,824,734.76	В3	B2	Neutral / Stable	50	3490
Advanced Instruments, LLC	Term Loan	LX156721	9,500,000.00	**	**	** / **	**	**
Alpha Packaging, Inc	Term Loan B2	LX137387	7,938,931.31	**	**	** / **	**	**
AmeriLife Group, LLC	2nd Lien Term Loan	LX145299	500,000.00	В3	Caa2	Neutral / Stable	15	3490
Anaren, Inc.	1st Lien Term Loan	LX135312	2,595,281.45	В3	B2	Neutral / Stable	50	3490
Atlantis Acquisitions Corporation	2nd Lien Term Loan	LX151117	3,600,000.00	**	**	** / **	**	**
Audax AAMP Holdings	Term Loan		7,291,036.26	**	**	** / **	**	**
BAART Programs, Inc.	Term Loan	LX149746	4,000,000.00	**	**	** / **	**	**
Berlin Packaging LLC	2014 2nd Lien Term Loan	LX141075	1,146,000.00	В3	Caa2	Neutral / Stable	15	3490
Brooks Equipment Company, LLC	Term Loan A	LX140761	5,825,517.79	**	**	** / **	**	**
Capstone Logistics, LLC	Term Loan B	LX141184	7,830,523.17	В3	B1	Neutral / Stable	60	3490
Captive Resources Midco, LLC	Term Loan		11,620,000.00	**	**	** / **	**	**
Central Security Group, Inc.	1st Lien Term Loan	LX140960	7,859,649.12	В3	В2	Neutral / Stable	50	3490
Charter NEX US Holdings, Inc.	2nd Lien Term Loan	LX142971	2,661,818.18	В2	Caa1	Neutral / Negative	15	3490
Colony Hardware Corporation	Term Loan	LX148820	5,939,999.72	**	**	** / **	**	**
Confie Seguros Holding II Co.	2nd Lien Term Loan	LX126494	375,000.00	В3	Caa2	Neutral / Stable	15	3490
DataPipe, Inc.	1st Lien Term Loan	LX128590	9,750,196.59	В3	B1	Neutral / Stable	60	3490
Dent Wizard International Corporation	Term Loan	LX144637	6,313,746.99	**	**	** / **	**	**
Derm Growth Partners III, LLC	Term Loan	LX153255	9,751,000.00	**	**	** / **	**	**
Direct Travel, Inc.	2016 Term Loan		9,476,249.99	**	**	** / **	**	**
Drew Marine Partners L.P.	2nd Lien Term Loan	LX133615	4,000,000.00	В2	Caa1	Neutral / Stable	15	2720

Issuer Name	Facility Name / Ticker	Asset ID	Principal Balance	Moody's Default Probability Rating	Moody's Rating	Issuer Watch/Outlook	Recovery Rate	Rating Factor
EIP Merger Sub, LLC	Term Loan		500,000.00	**	**	** / **	**	**
EP Minerals, LLC	1st Lien Term Loan	LX139754	7,879,093.20	В3	В2	Neutral / Stable	50	3490
FCX Performance, Inc.	New Term Loan	LX140004	7,788,526.57	**	**	** / **	**	**
Fleischmann's Vinegar Company, Inc.	Term Loan	LX155541	9,476,250.00	**	**	** / **	**	**
GENEX Holdings Inc.	New 1st Lien Term Loan	LX137309	4,200,000.05	В3	B2	Neutral / Stable	50	3490
Global Software, LLC	Term Loan		8,081,666.66	**	**	** / **	**	**
Green Energy Partners/Stonewall LLC	Term Loan B1 Delayed Draw Term Loan B2	LX141960 LX141961	8,300,000.00 1,500,000.00	B2 B2	B2 B2	/ No Outlook / No Outlook	45 45	2720 2720
Greenway Medical Technologies, Inc.	1st Lien Term Loan	LX133320	7,659,274.23	В3	B1	Neutral / Negative	60	4770
Hummel Station LLC	Construction Term Loan	LX148133	11,500,000.00	В2	В2	Neutral / Stable	45	2720
Imagine! Print Solutions, Inc.	Term Loan B	LX151480	1,885,750.00	В2	В2	Neutral / Stable	45	2720
Imperial Bag & Paper Co. LLC	1st Lien Term Loan Delayed Draw Term Loan		10,748,571.53 997,487.44	**	**	** / ** ** / **	**	**
Indra Holdings Corp.	Term Loan B	LX136854	11,494,124.92	Caa2	Caa2	Neutral / Stable	45	6500
Institutional Shareholder Services Inc.	2nd Lien Term Loan	LX136827	3,600,000.00	В3	Caa2	Neutral / Stable	15	3490
Jackson Hewitt Inc.	Term Loan B	LX145594	3,728,117.65	В2	В2	Neutral / Stable	35	2720
Jazz Acquisition, Inc.	2nd Lien Term Loan	LX138064	3,600,000.00	Caa1	Caa3	Neutral / Stable	15	4770
Logan's Linens	Term Loan		3,478,125.00	**	**	** / **	**	**
Metrogistics LLC	Term Loan	LX155512	7,000,000.00	**	**	** / **	**	**
National Technical Systems, Inc.	2015 Term Loan	LX145294	7,730,235.59	**	**	** / **	**	**
NES Global Talent Limited	1st Lien Term Loan	LX132471	7,480,519.48	**	**	** / **	**	**
Oncourse Learning Corporation	Term Loan	LX155239	7,568,904.59	**	**	** / **	**	**
Paradigm Acquisition Corp.	Term Loan	LX144594	9,850,000.05	В3	В2	Neutral / Stable	50	3490

								,
Issuer Name	Facility Name / Ticker	Asset ID	Principal Balance	Moody's Default Probability Rating	Moody's Rating	Issuer Watch/Outlook	Recovery Rate	Rating Factor
Pelican Products, Inc.	2020 Term Loan	LX136200	6,672,608.29	**	**	** / **	**	**
Plano Molding Company, LLC	2015 Term Loan	LX144720	9,644,011.36	**	**	** / **	**	**
PPT Management, LLC	1st Lien Term Loan	LX158294	4,000,000.00	**	**	** / **	**	**
PSC Industrial Holdings Corp.	Term Loan	LX142214	7,859,649.12	В3	В2	Neutral / Stable	50	3490
PT Intermediate Holdings III, LLC	Term Loan	LX154143	9,875,250.00	**	**	** / **	**	**
QW Holding Corporation	1st Lien Term Loan		9,476,250.00	**	**	** / **	**	**
T2 Systems, Inc.	US Term Loan		9,476,250.00	**	**	** / **	**	**
Teaching Strategies LLC	Term Loan B	LX144374	7,172,350.95	**	**	** / **	**	**
Topps Company, Inc. (The)	New Term Loan	LX132658	2,590,864.10	B2	B1	Neutral / Stable	50	2720
Truckpro, Inc.	New Term Loan	LX131867	2,538,769.80	**	**	** / **	**	**
Tweddle Group, Inc.	2016 Term Loan	LX155528	5,000,000.00	B2	B2	Neutral / Stable	45	2720
U.S. Farathane, LLC	Term Loan B2	LX152817	962,499.96	B2	B1	Neutral / Stable	45	2720
Vencore, Inc.	1st Lien Term Loan	LX137131	6,373,095.19	В3	B1	Neutral / Stable	60	3490
Vetcor Professional Practices LLC	Term Loan	LX146922	6,895,119.81	**	**	** / **	**	**
	Delayed Draw Term Loan 1	LX146929	1,987,042.22	**	**	**/**	**	**
	Delayed Draw Term Loan 2		805,910.00	**	**	** / **	**	**
Violin Finco S.a.r.l.	USD Term Loan B	LX134093	7,096,984.76	**	**	** / **	**	**
Vistage Worldwide, Inc	Term Loan B	LX146755	9,585,661.13	В2	В2	Neutral / Stable	45	2720
Watchfire Enterprises, Inc.	2nd Lien Term Loan	LX132904	3,600,000.00	**	**	** / **	**	**
Winchester Electronics Corporation	Term Loan	LX155519	9,476,190.48	**	**	** / **	**	**
Zest Holdings LLC	New Term Loan	LX140041	5,841,974.24	В3	В3	Neutral / Stable	45	3490

Carlyle GMS Finance MM CLO 2015-1 LLC Monthly Report as of January 25, 2017

Market Value

Issuer Name	Facility Name / Ticker	Asset ID	Bid Price	Pricing Source
Access CIG, LLC	1st Lien Term Loan	LX141416	100.03100	Markit
Advanced Instruments, LLC	Term Loan	LX156721		
Alpha Packaging, Inc	Term Loan B2	LX137387	99.75000	Markit
AmeriLife Group, LLC	2nd Lien Term Loan	LX145299	97.00000	Markit
Anaren, Inc.	1st Lien Term Loan	LX135312	99.25000	Markit
Atlantis Acquisitions Corporation	2nd Lien Term Loan	LX151117		
Audax AAMP Holdings	Term Loan			
BAART Programs, Inc.	Term Loan	LX149746		
Berlin Packaging LLC	2014 2nd Lien Term Loan	LX141075	101.33300	Markit
Brooks Equipment Company, LLC	Term Loan A	LX140761		
Capstone Logistics, LLC	Term Loan B	LX141184	98.83300	Markit
Captive Resources Midco, LLC	Term Loan			
Central Security Group, Inc.	1st Lien Term Loan	LX140960	99.50000	Markit
Charter NEX US Holdings, Inc.	2nd Lien Term Loan	LX142971	98.50000	Markit
Colony Hardware Corporation	Term Loan	LX148820		
Confie Seguros Holding II Co.	2nd Lien Term Loan	LX126494	99.12500	Markit
DataPipe, Inc.	1st Lien Term Loan	LX128590	99.97500	Markit
Dent Wizard International Corporation	Term Loan	LX144637		
Derm Growth Partners III, LLC	Term Loan	LX153255		
Direct Travel, Inc.	2016 Term Loan			

Issuer Name	Facility Name / Ticker	Asset ID	Bid Price	Pricing Source
Drew Marine Partners L.P.	2nd Lien Term Loan	LX133615	96.00000	Markit
EIP Merger Sub, LLC	Term Loan			
EP Minerals, LLC	1st Lien Term Loan	LX139754	99.37500	Markit
FCX Performance, Inc.	New Term Loan	LX140004		
Fleischmann's Vinegar Company, Inc.	Term Loan	LX155541		
GENEX Holdings Inc.	New 1st Lien Term Loan	LX137309	99.75000	Markit
Global Software, LLC	Term Loan			
Green Energy Partners/Stonewall LLC	Term Loan B1 Delayed Draw Term Loan B2	LX141960 LX141961	98.50000 98.50000	Markit Markit
Greenway Medical Technologies, Inc.	1st Lien Term Loan	LX133320	99.25000	Markit
Hummel Station LLC	Construction Term Loan	LX148133	96.00000	Markit
Imagine! Print Solutions, Inc.	Term Loan B	LX151480	101.50000	Markit
Imperial Bag & Paper Co. LLC	1st Lien Term Loan Delayed Draw Term Loan			
Indra Holdings Corp.	Term Loan B	LX136854	65.13300	Markit
Institutional Shareholder Services Inc.	2nd Lien Term Loan	LX136827	99.00000	Markit
Jackson Hewitt Inc.	Term Loan B	LX145594	95.50000	Markit
Jazz Acquisition, Inc.	2nd Lien Term Loan	LX138064	88.43800	Markit
Logan's Linens	Term Loan			
Metrogistics LLC	Term Loan	LX155512		
National Technical Systems, Inc.	2015 Term Loan	LX145294		
NES Global Talent Limited	1st Lien Term Loan	LX132471	90.00000	Markit

Issuer Name	Facility Name / Ticker	Asset ID	Bid Price	Pricing Source
Oncourse Learning Corporation	Term Loan	LX155239		
Paradigm Acquisition Corp.	Term Loan	LX144594	99.81300	Markit
Pelican Products, Inc.	2020 Term Loan	LX136200	99.68800	Markit
Plano Molding Company, LLC	2015 Term Loan	LX144720		
PPT Management, LLC	1st Lien Term Loan	LX158294		
PSC Industrial Holdings Corp.	Term Loan	LX142214	96.00000	Markit
PT Intermediate Holdings III, LLC	Term Loan	LX154143		
QW Holding Corporation	1st Lien Term Loan			
T2 Systems, Inc.	US Term Loan			
Teaching Strategies LLC	Term Loan B	LX144374		
Topps Company, Inc. (The)	New Term Loan	LX132658	100.12500	Markit
Truckpro, Inc.	New Term Loan	LX131867	99.76000	Markit
Tweddle Group, Inc.	2016 Term Loan	LX155528	99.75000	Markit
U.S. Farathane, LLC	Term Loan B2	LX152817	100.25000	Markit
Vencore, Inc.	1st Lien Term Loan	LX137131	101.31300	Markit
Vetcor Professional Practices LLC	Term Loan	LX146922		
	Delayed Draw Term Loan 1	LX146929		
	Delayed Draw Term Loan 2			
Violin Finco S.a.r.l.	USD Term Loan B	LX134093	98.50000	Markit
Vistage Worldwide, Inc	Term Loan B	LX146755	100.25000	Markit
Watchfire Enterprises, Inc.	2nd Lien Term Loan	LX132904		
Winchester Electronics Corporation	Term Loan	LX155519		

Carlyle GMS Finance MM CLO 2015-1 LLC Monthly Report as of January 25, 2017

Issuer Name	Facility Name / Ticker	Asset ID	Bid Price	Pricing Source
Zest Holdings LLC	New Term Loan	LX140041	100.50000	Markit

Limited Access 32 Structured Trust & Analytics

Carlyle GMS Finance MM CLO 2015-1 LLC Monthly Report as of January 25, 2017

Collateral Obligations - Bank Loan Obligations

Issuer Name	Facility Name / Ticker	Par Balance Deal Currency	Principal Balance	Country	Bridge Loan	Spread	Coupon	Libor Floor	Maturity Date	Life to Maturity	Coupon Type
Access CIG, LLC	1st Lien Term Loan (2.44%)	9,824,734.76	9,824,734.76	USA	No	5.000	6.000	1.000	10/18/2021	4.728	Floating
Advanced Instruments, LLC	Term Loan (2.36%)	9,500,000.00	9,500,000.00	USA	No	5.250	6.250	1.000	10/31/2022	5.763	Floating
Alpha Packaging, Inc	Term Loan B2 (1.97%)	7,938,931.31	7,938,931.31	USA	No	4.250	5.250	1.000	5/12/2020	3.294	Floating
AmeriLife Group, LLC	2nd Lien Term Loan (0.12%)	500,000.00	500,000.00	USA	No	8.750	9.750	1.000	1/10/2023	5.958	Floating
Anaren, Inc.	1st Lien Term Loan (0.65%)	2,595,281.45	2,595,281.45	USA	No	4.500	5.500	1.000	2/18/2021	4.066	Floating
Atlantis Acquisitions Corporation	2nd Lien Term Loan (0.90%)	3,600,000.00	3,600,000.00	USA	No	9.000	10.000	1.000	8/2/2022	5.517	Floating
Audax AAMP Holdings	Term Loan (1.81%)	7,291,036.25	7,291,036.26	USA	No	6.000	7.000	1.000	6/24/2017	0.411	Floating
BAART Programs, Inc.	Term Loan (0.99%)	4,000,000.00	4,000,000.00	USA	No	8.772	8.772	NA	10/9/2021	4.704	Floating
Berlin Packaging LLC	2014 2nd Lien Term Loan (0.28%)	1,146,000.00	1,146,000.00	USA	No	6.750	7.750	1.000	10/1/2022	5.681	Floating
Brooks Equipment Company, LLC	Term Loan A (1.45%)	5,825,517.79	5,825,517.79	USA	No	5.000	6.000	1.000	8/29/2020	3.592	Floating
Capstone Logistics, LLC	Term Loan B (1.95%)	7,830,523.17	7,830,523.17	USA	No	4.500	5.500	1.000	10/7/2021	4.698	Floating
Captive Resources Midco, LLC	Term Loan (2.89%)	11,620,000.00	11,620,000.00	USA	No	5.750	6.750	1.000	6/30/2020	3.428	Floating
Central Security Group, Inc.	1st Lien Term Loan (1.95%)	7,859,649.12	7,859,649.12	USA	No	5.625	6.625	1.000	10/6/2020	3.696	Floating
Charter NEX US Holdings, Inc.	2nd Lien Term Loan (0.66%)	2,661,818.18	2,661,818.18	USA	No	8.250	9.250	1.000	2/6/2023	6.031	Floating
Colony Hardware Corporation	Term Loan (1.48%)	5,939,999.72	5,939,999.72	USA	No	6.000	7.000	1.000	10/23/2021	4.742	Floating
Confie Seguros Holding II Co.	2nd Lien Term Loan (0.09%)	375,000.00	375,000.00	USA	No	9.227	10.250	1.250	5/8/2019	2.281	Floating
DataPipe, Inc.	1st Lien Term Loan (2.42%)	9,750,196.59	9,750,196.59	USA	No	4.750	5.750	1.000	3/15/2019	2.133	Floating
Dent Wizard International Corporation	Term Loan (1.57%)	6,313,746.99	6,313,746.99	USA	No	4.750	5.750	1.000	4/7/2020	3.198	Floating
Derm Growth Partners III, LLC	Term Loan (2.42%)	9,751,000.00	9,751,000.00	USA	No	6.500	7.500	1.000	5/31/2022	5.344	Floating
Direct Travel, Inc.	2016 Term Loan (2.36%)	9,476,249.98	9,476,249.99	USA	No	6.500	7.573	1.000	12/1/2021	4.849	Floating
Drew Marine Partners L.P.	2nd Lien Term Loan (0.99%)	4,000,000.00	4,000,000.00	USA	No	7.000	8.000	1.000	5/19/2021	4.312	Floating

	Facility Name / Tiples	Par Balance	Principal	Country	Bridge	Savand	Course	Libor	Maturity	Life to	Coupon
Issuer Name	Facility Name / Ticker	Deal Currency	Balance	Country	Loan	Spread	Coupon	Floor	Date	Maturity	Туре
EIP Merger Sub, LLC	Term Loan (0.12%)	500,000.00	500,000.00	USA	No	10.217	11.217	1.000	6/7/2021	4.364	Floating
EP Minerals, LLC	1st Lien Term Loan (1.96%)	7,879,093.20	7,879,093.20	USA	No	4.500	5.500	1.000	8/20/2020	3.567	Floating
FCX Performance, Inc.	New Term Loan (1.94%)	7,788,526.57	7,788,526.57	USA	No	4.500	5.500	1.000	8/4/2020	3.524	Floating
Fleischmann's Vinegar Company, Inc.	Term Loan (2.36%)	9,476,250.00	9,476,250.00	USA	No	7.000	8.000	1.000	10/3/2022	5.687	Floating
GENEX Holdings Inc.	New 1st Lien Term Loan (1.04%)	4,200,000.05	4,200,000.05	USA	No	4.250	5.250	1.000	5/30/2021	4.342	Floating
Global Software, LLC	Term Loan (2.01%)	8,081,666.66	8,081,666.66	USA	No	5.500	6.500	1.000	5/2/2022	5.265	Floating
Green Energy Partners/Stonewall LLC	Delayed Draw Term Loan B2 (0.37%)	1,500,000.00	1,500,000.00	USA	No	5.500	6.500	1.000	11/10/2021	4.791	Floating
	Term Loan B1 (2.06%)	8,300,000.00	8,300,000.00	USA	No	5.500	6.500	1.000	11/13/2021	4.799	Floating
Greenway Medical Technologies, Inc.	1st Lien Term Loan (1.90%)	7,659,274.23	7,659,274.23	USA	No	5.000	6.000	1.000	11/4/2020	3.775	Floating
Hummel Station LLC	Construction Term Loan (2.86%)	11,500,000.00	11,500,000.00	USA	No	6.000	7.000	1.000	10/27/2022	5.752	Floating
Imagine! Print Solutions, Inc.	Term Loan B (0.47%)	1,885,750.00	1,885,750.00	USA	No	6.000	7.000	1.000	3/30/2022	5.175	Floating
Imperial Bag & Paper Co. LLC	1st Lien Term Loan (2.67%)	10,748,571.53	10,748,571.53	USA	No	6.000	7.000	1.000	1/7/2022	4.950	Floating
	Delayed Draw Term Loan (0.25%)	997,487.44	997,487.44	USA	No	6.000	7.000	1.000	1/7/2022	4.950	Floating
Indra Holdings Corp.	Term Loan B (2.86%)	11,494,124.92	11,494,124.92	USA	No	4.250	5.250	1.000	5/1/2021	4.263	Floating
Institutional Shareholder Services Inc.	2nd Lien Term Loan (0.90%)	3,600,000.00	3,600,000.00	USA	No	7.500	8.500	1.000	4/29/2022	5.257	Floating
Jackson Hewitt Inc.	Term Loan B (0.93%)	3,728,117.65	3,728,117.65	USA	No	7.000	8.000	1.000	7/30/2020	3.510	Floating
Jazz Acquisition, Inc.	2nd Lien Term Loan (0.90%)	3,600,000.00	3,600,000.00	USA	No	6.750	7.750	1.000	6/19/2022	5.396	Floating
Logan's Linens	Term Loan (0.86%)	3,478,125.00	3,478,125.00	USA	No	6.500	7.500	1.000	9/30/2021	4.679	Floating
Metrogistics LLC	Term Loan (1.74%)	7,000,000.00	7,000,000.00	USA	No	6.500	7.500	1.000	9/30/2022	5.678	Floating
National Technical Systems, Inc.	2015 Term Loan (1.92%)	7,730,235.59	7,730,235.59	USA	No	6.250	7.250	1.000	6/12/2021	4.378	Floating
NES Global Talent Limited	1st Lien Term Loan (1.86%)	7,480,519.48	7,480,519.48	USA	No	5.500	6.500	1.000	10/3/2019	2.686	Floating
Oncourse Learning Corporation	Term Loan (1.88%)	7,568,904.59	7,568,904.59	USA	No	6.500	7.500	1.000	9/12/2021	4.630	Floating

Carlyle GMS Finance MM CLO 2015-1 LLC Monthly Report as of January 25, 2017

Issuer Name	Facility Name / Ticker	Par Balance Deal Currency	Principal Balance	Country	Bridge Loan	Spread	Coupon	Libor Floor	Maturity Date	Life to Maturity	Coupon Type
Paradigm Acquisition Corp.	Term Loan (2.45%)	9,850,000.05	9,850,000.05	USA	No	5.000	6.000	1.000	6/2/2022	5.350	Floating
Pelican Products, Inc.	2020 Term Loan (1.66%)	6,672,608.29	6,672,608.29	USA	No	4.250	5.250	1.000	4/10/2020	3.206	Floating
Plano Molding Company, LLC	2015 Term Loan (2.40%)	9,644,011.36	9,644,011.36	USA	No	7.000	8.000	1.000	5/12/2021	4.293	Floating
PPT Management, LLC	1st Lien Term Loan (0.99%)	4,000,000.00	4,000,000.00	USA	No	6.000	7.000	1.000	12/16/2022	5.889	Floating
PSC Industrial Holdings Corp.	Term Loan (1.95%)	7,859,649.12	7,859,649.12	USA	No	4.750	5.750	1.000	12/5/2020	3.860	Floating
PT Intermediate Holdings III, LLC	Term Loan (2.46%)	9,875,250.00	9,875,250.00	USA	No	6.500	7.500	1.000	7/28/2023	6.502	Floating
QW Holding Corporation	1st Lien Term Loan (2.36%)	9,476,250.00	9,476,250.00	USA	No	6.750	7.750	1.000	8/31/2022	5.596	Floating
T2 Systems, Inc.	US Term Loan (2.36%)	9,476,250.00	9,476,250.00	USA	No	6.750	7.750	1.000	1/31/2019	2.015	Floating
Teaching Strategies LLC	Term Loan B (1.78%)	7,172,350.95	7,172,350.95	USA	No	5.500	6.498	NA	10/1/2019	2.680	Floating
Topps Company, Inc. (The)	New Term Loan (0.64%)	2,590,864.10	2,590,864.10	USA	No	6.227	7.250	1.250	10/2/2018	1.684	Floating
Truckpro, Inc.	New Term Loan (0.63%)	2,538,769.80	2,538,769.80	USA	No	5.000	6.000	1.000	8/6/2018	1.528	Floating
Tweddle Group, Inc.	2016 Term Loan (1.24%)	5,000,000.00	5,000,000.00	USA	No	6.000	7.000	1.000	10/24/2022	5.744	Floating
U.S. Farathane, LLC	Term Loan B2 (0.24%)	962,499.96	962,499.96	USA	No	4.750	5.750	1.000	12/23/2021	4.909	Floating
Vencore, Inc.	1st Lien Term Loan (1.58%)	6,373,095.19	6,373,095.19	USA	No	4.750	5.750	1.000	11/23/2019	2.825	Floating
Vetcor Professional Practices LLC	Delayed Draw Term Loan 1 (0.49%)	1,987,042.22	1,987,042.22	USA	No	6.250	7.250	1.000	4/20/2021	4.233	Floating
	Delayed Draw Term Loan 2 (0.20%)	805,910.00	805,910.00	USA	No	6.250	7.250	1.000	4/20/2021	4.233	Floating
	Term Loan (1.71%)	6,895,119.81	6,895,119.81	USA	No	6.250	7.250	1.000	4/20/2021	4.233	Floating
Violin Finco S.a.r.l.	USD Term Loan B (1.76%)	7,096,984.76	7,096,984.76	LUX	No	4.750	5.750	1.000	12/18/2019	2.894	Floating
Vistage Worldwide, Inc	Term Loan B (2.38%)	9,585,661.13	9,585,661.13	USA	No	5.500	6.500	1.000	8/19/2021	4.564	Floating
Watchfire Enterprises, Inc.	2nd Lien Term Loan (0.90%)	3,600,000.00	3,600,000.00	USA	No	8.000	9.000	1.000	10/2/2021	4.684	Floating
Winchester Electronics Corporation	Term Loan (2.36%)	9,476,190.48	9,476,190.48	USA	No	6.500	7.500	1.000	6/30/2022	5.426	Floating
Zest Holdings LLC	New Term Loan (1.45%)	5,841,974.24	5,841,974.24	USA	No	4.250	5.750	1.000	8/16/2020	3.556	Floating

Bank Loan Obligations:

400,776,813.70 99.66% (CPA)

Carlyle GMS Finance MM CLO 2015-1 LLC Monthly Report as of January 25, 2017

Collateral Obligations - Bond Obligations

Issuer Name Facility Name / Ticker	Par Balance Deal Currency	Principal Balance Country	Bridge Loan	Spread	Coupon	Libor Floor	Maturity Date	Life to Maturity	Coupon Type
------------------------------------	------------------------------	------------------------------	----------------	--------	--------	----------------	------------------	---------------------	----------------

There currently are no Bond Obligations

Carlyle GMS Finance MM CLO 2015-1 LLC Monthly Report as of January 25, 2017

Collateral Obligations - Structured Finance Obligations

Issuer Name Deal Currency Bala	rincipal alance Country	Bridge Loan Spread	Coupon	Libor Floor	Maturity Date	Life to Maturity	Coupon Type
--------------------------------	----------------------------	-----------------------	--------	----------------	------------------	---------------------	----------------

There currently are no Structured Finance Obligations

Carlyle GMS Finance MM CLO 2015-1 LLC Monthly Report as of January 25, 2017

Collateral Obligations - Equity Securities

Issuer Name Facility Name / Ticker Shares

There currently are no Equity Securities

Carlyle GMS Finance MM CLO 2015-1 LLC Monthly Report as of January 25, 2017

Bank Loan Contracts

Bank Loan Contract Summary

Funded Contracts Unfunded Contracts 400,776,813.55

0.00

Total Bank Loan Contracts

400,776,813.55

Issuer Name	Facility Name / Ticker	Weighted Average Spread	Contract Name	Contract Balance	Contract Type	Index Rate	Applicable Spread	All-in Interest Rate	Accrual Begin Date	Accrual End Date
Access CIG, LLC	1st Lien Term Loan	5.00000	Libor 8	9,824,734.63	Term Funded	1.00000%	5.00000%	6.00000%	11/18/2016	2/21/2017
Advanced Instruments, LLC	Term Loan	5.25000	Libor	9,500,000.00	Term Funded	1.00000%	5.25000%	6.25000%	1/3/2017	2/1/2017
Alpha Packaging, Inc	Term Loan B2	4.25000	Libor	7,938,931.31	Term Funded	1.00000%	4.25000%	5.25000%	12/30/2016	3/31/2017
AmeriLife Group, LLC	2nd Lien Term Loan	8.75000	Libor	500,000.00	Term Funded	1.00000%	8.75000%	9.75000%	1/18/2017	3/13/2017
Anaren, Inc.	1st Lien Term Loan	4.50000	Libor	2,595,281.45	Term Funded	1.00000%	4.50000%	5.50000%	12/30/2016	3/31/2017
Atlantis Acquisitions Corporation	2nd Lien Term Loan	9.00000	Libor 1	3,600,000.00	Term Funded	1.00000%	9.00000%	10.00000%	11/2/2016	2/2/2017
Audax AAMP Holdings	Term Loan	7.47683	Libor 012109066 Prelim Libor 012353604 Libor 012612197 Prime	2,924,172.91 2,327,402.93 2,029,017.94 10,442.46	Term Funded Term Funded Term Funded Term Funded	1.00000% 1.00000% 1.00000% 3.75000%	6.00000% 6.00000% 6.00000% 4.75000%	7.00000% 7.00000% 7.00000% 8.50000%	12/29/2016 12/9/2016 12/6/2016 1/4/2017	3/29/2017 2/8/2017 3/6/2017 2/1/2017
BAART Programs, Inc.	Term Loan	8.77178	Libor	4,000,000.00	Term Funded	0.00000%	8.77178%	8.77178%	1/18/2017	1/31/2017
Berlin Packaging LLC	2014 2nd Lien Term Loan	6.75000	Libor	1,146,000.00	Term Funded	1.00000%	6.75000%	7.75000%	1/3/2017	2/1/2017
Brooks Equipment Company, LLC	Term Loan A	5.00000	Libor 1 Libor 4	5,697,484.43 128,033.36	Term Funded Term Funded	1.00000% 1.00000%	5.00000% 5.00000%	6.00000% 6.00000%	11/30/2016 10/31/2016	2/28/2017 1/31/2017
Capstone Logistics, LLC	Term Loan B	4.50000	Libor 1	7,830,523.17	Term Funded	1.00000%	4.50000%	5.50000%	11/28/2016	2/28/2017

Carlyle GMS Finance MM CLO 2015-1 LLC Monthly Report as of January 25, 2017

Issuer Name	Facility Name / Ticker	Weighted Average Spread	Contract Name	Contract Balance	Contract Type	Index Rate	Applicable Spread	All-in Interest Rate	Accrual Begin Date	Accrual End Date
Captive Resources Midco, LLC	Term Loan	5.75000	Libor	11,620,000.00	Term Funded	1.00000%	5.75000%	6.75000%	12/30/2016	3/31/2017
Central Security Group, Inc.	1st Lien Term Loan	5.62500	Libor	7,859,649.12	Term Funded	1.00000%	5.62500%	6.62500%	12/30/2016	1/31/2017
Charter NEX US Holdings, Inc.	2nd Lien Term Loan	8.25000	Libor	2,661,818.18	Term Funded	1.00000%	8.25000%	9.25000%	11/30/2016	2/28/2017
Colony Hardware Corporation	Term Loan	6.00000	Libor	5,939,999.72	Term Funded	1.00000%	6.00000%	7.00000%	12/30/2016	3/31/2017
Confie Seguros Holding II Co.	2nd Lien Term Loan	9.22683	Libor	375,000.00	Term Funded	1.25000%	9.00000%	10.25000%	1/24/2017	1/31/2017
DataPipe, Inc.	1st Lien Term Loan	4.75000	Libor 1	9,750,196.60	Term Funded	1.00000%	4.75000%	5.75000%	12/30/2016	1/31/2017
Dent Wizard International Corporation	Term Loan	4.75000	Prelim Libor	6,313,746.99	Term Funded	1.00000%	4.75000%	5.75000%	12/30/2016	1/31/2017
Derm Growth Partners III, LLC	Term Loan	6.50000	Libor	9,751,000.00	Term Funded	1.00000%	6.50000%	7.50000%	12/30/2016	3/31/2017
Direct Travel, Inc.	2016 Term Loan	6.50000	Libor 1 Libor 3 Libor 6 Libor 2 Libor 5 Libor 4	7,199,241.70 942,323.12 817,704.88 211,703.80 196,249.17 109,027.32	Term Funded Term Funded Term Funded Term Funded Term Funded Term Funded	1.00000% 1.07320% 1.00000% 1.00000% 1.00000% 1.00928%	6.50000% 6.50000% 6.50000% 6.50000% 6.50000%	7.5000% 7.57320% 7.50000% 7.50000% 7.50000% 7.50928%	12/1/2016 11/7/2016 1/17/2017 11/7/2016 11/30/2016 1/9/2017	3/1/2017 1/31/2017 4/18/2017 1/31/2017 2/28/2017 4/10/2017
Drew Marine Partners L.P.	2nd Lien Term Loan	7.00000	Libor	4,000,000.00	Term Funded	1.00000%	7.00000%	8.00000%	12/30/2016	3/31/2017
EIP Merger Sub, LLC	Term Loan	10.21710	Libor	500,000.00	Term Funded	1.00000%	10.21710%	11.21710%	1/18/2017	3/31/2017
EP Minerals, LLC	1st Lien Term Loan	4.50000	Libor	7,879,093.20	Term Funded	1.00000%	4.50000%	5.50000%	11/30/2016	2/28/2017
FCX Performance, Inc.	New Term Loan	4.50000	Libor	7,788,526.57	Term Funded	1.00000%	4.50000%	5.50000%	12/30/2016	1/31/2017
Fleischmann's Vinegar Company, Inc.	Term Loan	7.00000	Libor 1	9,476,250.00	Term Funded	1.00000%	7.00000%	8.00000%	12/30/2016	3/31/2017
GENEX Holdings Inc.	New 1st Lien Term Loan	4.25000	Libor	4,200,000.05	Term Funded	1.00000%	4.25000%	5.25000%	12/30/2016	1/31/2017

Limited Access 40 Structured Trust & Analytics

Carlyle GMS Finance MM CLO 2015-1 LLC Monthly Report as of January 25, 2017

Issuer Name	Facility Name / Ticker	Weighted Average Spread	Contract Name	Contract Balance	Contract Type	Index Rate	Applicable Spread	All-in Interest Rate	Accrual Begin Date	Accrual End Date
Global Software, LLC	Term Loan	5.50000	Libor	8,081,666.66	Term Funded	1.00000%	5.50000%	6.50000%	12/30/2016	1/31/2017
Green Energy Partners/Stonewall LLC	Term Loan B1	5.50000	Libor	8,300,000.00	Term Funded	1.00000%	5.50000%	6.50000%	12/30/2016	3/30/2017
	Delayed Draw Term Loan B2	5.50000	Libor	1,500,000.00	Term Funded	1.00000%	5.50000%	6.50000%	12/30/2016	3/31/2017
Greenway Medical Technologies, Inc.	1st Lien Term Loan	5.00000	Libor 4	7,659,274.26	Term Funded	1.00000%	5.00000%	6.00000%	12/21/2016	1/31/2017
Hummel Station LLC	Construction Term Loan	6.00000	Libor	11,500,000.00	Term Funded	1.00000%	6.00000%	7.00000%	12/30/2016	1/31/2017
Imagine! Print Solutions, Inc.	Term Loan B	6.00000	LIBOR	1,885,750.00	Term Funded	1.00000%	6.00000%	7.00000%	12/30/2016	3/31/2017
Imperial Bag & Paper Co. LLC	1st Lien Term Loan	6.00000	Libor	10,748,571.53	Term Funded	1.00000%	6.00000%	7.00000%	12/30/2016	1/31/2017
	Delayed Draw Term Loan	6.00000	Lobor	997,487.44	Term Funded	1.00000%	6.00000%	7.00000%	12/30/2016	1/31/2017
Indra Holdings Corp.	Term Loan B	4.25000	LIBOR	11,494,124.92	Term Funded	1.00000%	4.25000%	5.25000%	10/31/2016	1/31/2017
Institutional Shareholder Services Inc.	2nd Lien Term Loan	7.50000	Libor	3,600,000.00	Term Funded	1.00000%	7.50000%	8.50000%	12/9/2016	3/9/2017
Jackson Hewitt Inc.	Term Loan B	7.00000	LIBOR	3,728,117.65	Term Funded	1.00000%	7.00000%	8.00000%	11/22/2016	1/31/2017
Jazz Acquisition, Inc.	2nd Lien Term Loan	6.75000	Libor	3,600,000.00	Term Funded	1.00000%	6.75000%	7.75000%	12/30/2016	3/31/2017
Logan's Linens	Term Loan	6.50000	Libor	3,478,125.00	Term Funded	1.00000%	6.50000%	7.50000%	12/30/2016	3/31/2017
Metrogistics LLC	Term Loan	6.50000	Libor	7,000,000.00	Term Funded	1.00000%	6.50000%	7.50000%	1/24/2017	3/30/2017
National Technical Systems, Inc.	2015 Term Loan	6.25000	Libor 1	7,730,235.59	Term Funded	1.00000%	6.25000%	7.25000%	12/30/2016	1/31/2017
NES Global Talent Limited	1st Lien Term Loan	5.50000	Libor	7,480,519.48	Term Funded	1.00000%	5.50000%	6.50000%	10/31/2016	1/31/2017
Oncourse Learning Corporation	Term Loan	6.50000	Libor	7,568,904.59	Term Funded	1.00000%	6.50000%	7.50000%	12/30/2016	3/31/2017

Carlyle GMS Finance MM CLO 2015-1 LLC Monthly Report as of January 25, 2017

Issuer Name	Facility Name / Ticker	Weighted Average Spread	Contract Name	Contract Balance	Contract Type	Index Rate	Applicable Spread	All-in Interest Rate	Accrual Begin Date	Accrual End Date
Paradigm Acquisition Corp.	Term Loan	5.00000	Libor 1	9,825,000.00	Term Funded	1.00000%	5.00000%	6.00000%	12/2/2016	6/2/2017
			Libor 3	25,000.00	Term Funded	1.00000%	5.00000%	6.00000%	12/2/2016	3/2/2017
Pelican Products, Inc.	2020 Term Loan	4.25000	Libor	6,672,608.29	Term Funded	1.00000%	4.25000%	5.25000%	12/30/2016	3/31/2017
Plano Molding Company, LLC	2015 Term Loan	7.00000	Libor 2	9,644,011.36	Term Funded	1.00000%	7.00000%	8.00000%	12/14/2016	2/13/2017
PPT Management, LLC	1st Lien Term Loan	6.00000	Libor	4,000,000.00	Term Funded	1.00000%	6.00000%	7.00000%	1/18/2017	1/31/2017
PSC Industrial Holdings Corp.	Term Loan	4.75000	Libor	7,859,649.12	Term Funded	1.00000%	4.75000%	5.75000%	12/30/2016	3/31/2017
PT Intermediate Holdings III, LLC	Term Loan	6.50000	Libor	9,875,250.00	Term Funded	1.00000%	6.50000%	7.50000%	12/30/2016	3/31/2017
QW Holding Corporation	1st Lien Term Loan	6.75000	Libor 2	9,476,250.00	Term Funded	1.00000%	6.75000%	7.75000%	12/1/2016	3/1/2017
T2 Systems, Inc.	US Term Loan	6.75000	Libor	9,476,250.00	Term Funded	1.00000%	6.75000%	7.75000%	12/30/2016	1/31/2017
Teaching Strategies LLC	Term Loan B	5.50000	Libor	7,172,350.95	Term Funded	0.99817%	5.50000%	6.49817%	12/30/2016	3/31/2017
Topps Company, Inc. (The)	New Term Loan	6.22683	Libor	2,590,864.10	Term Funded	1.25000%	6.00000%	7.25000%	12/30/2016	3/31/2017
Truckpro, Inc.	New Term Loan	5.00000	Libor	2,538,769.80	Term Funded	1.00000%	5.00000%	6.00000%	12/30/2016	1/31/2017
Tweddle Group, Inc.	2016 Term Loan	6.00000	Libor 1 Libor 2	4,937,500.00 62,500.00	Term Funded Term Funded	1.00000% 1.00000%	6.00000% 6.00000%	7.00000% 7.00000%	1/20/2017 1/20/2017	1/31/2017 3/31/2017
U.S. Farathane, LLC	Term Loan B2	4.75000	Libor	962,499.96	Term Funded	1.00000%	4.75000%	5.75000%	12/30/2016	3/31/2017
Vencore, Inc.	1st Lien Term Loan	4.75000	Libor 3	6,373,095.20	Term Funded	1.00000%	4.75000%	5.75000%	12/30/2016	3/31/2017
Vetcor Professional Practices LLC	Delayed Draw Term Loan 1	6.25000	Libor	1,987,042.22	Term Funded	1.00000%	6.25000%	7.25000%	12/30/2016	2/23/2017
	Delayed Draw Term Loan 2	6.25000	Libor	805,910.00	Term Funded	1.00000%	6.25000%	7.25000%	12/30/2016	2/23/2017
	Term Loan	6.25000	Libor	6,895,119.81	Term Funded	1.00000%	6.25000%	7.25000%	12/30/2016	3/31/2017

Carlyle GMS Finance MM CLO 2015-1 LLC Monthly Report as of January 25, 2017

Issuer Name	Facility Name / Ticker	Weighted Average Spread	Contract Name	Contract Balance	Contract Type	Index Rate	Applicable Spread	All-in Interest Rate	Accrual Begin Date	Accrual End Date
Violin Finco S.a.r.l.	USD Term Loan B	4.75000	Libor	7,096,984.76	Term Funded	1.00000%	4.75000%	5.75000%	12/30/2016	3/31/2017
Vistage Worldwide, Inc	Term Loan B	5.50000	Libor	9,585,661.13	Term Funded	1.00000%	5.50000%	6.50000%	12/30/2016	1/30/2017
Watchfire Enterprises, Inc.	2nd Lien Term Loan	8.00000	Libor	3,600,000.00	Term Funded	1.00000%	8.00000%	9.00000%	12/29/2016	3/31/2017
Winchester Electronics Corporation	Term Loan	6.50000	Libor 1	9,476,190.48	Term Funded	1.00000%	6.50000%	7.50000%	12/30/2016	3/31/2017
Zest Holdings LLC	New Term Loan	4.25000	Libor	5,841,974.24	Term Funded	1.50000%	4.25000%	5.75000%	12/30/2016	3/31/2017

Limited Access 43 Structured Trust & Analytics

Carlyle GMS Finance MM CLO 2015-1 LLC Monthly Report as of January 25, 2017

Collateral Obligation Debt Structures

Issuer Name	Facility Name / Ticker	Asset ID	Principal Balance	Revolver	Delayed Draw	DIP	First Lien Last Out	Seniority	Payment Frequency
Access CIG, LLC Principal Balance: 9,824,734.76	1st Lien Term Loan	LX141416	9,824,734.76	No	No	No	No	Sr. Secured	Quarterly
Advanced Instruments, LLC Principal Balance: 9,500,000.00	Term Loan	LX156721	9,500,000.00	No	No	No	No	Sr. Secured	Quarterly
Alpha Packaging, Inc Principal Balance: 7,938,931.31	Term Loan B2	LX137387	7,938,931.31	No	No	No	No	Sr. Secured	Quarterly
AmeriLife Group, LLC Principal Balance: 500,000.00	2nd Lien Term Loan	LX145299	500,000.00	No	No	No	No	Second Lien	Quarterly
Anaren, Inc. Principal Balance: 2,595,281.45	1st Lien Term Loan	LX135312	2,595,281.45	No	No	No	No	Sr. Secured	Quarterly
Atlantis Acquisitions Corporation Principal Balance: 3,600,000.00	2nd Lien Term Loan	LX151117	3,600,000.00	No	No	No	No	Second Lien	Quarterly
Audax AAMP Holdings Principal Balance: 7,291,036.26	Term Loan		7,291,036.26	No	No	No	No	Sr. Secured	Quarterly
BAART Programs, Inc. Principal Balance: 4,000,000.00	Term Loan	LX149746	4,000,000.00	No	No	No	No	Sr. Secured	Monthly
Berlin Packaging LLC Principal Balance: 1,146,000.00	2014 2nd Lien Term Loan	LX141075	1,146,000.00	No	No	No	No	Second Lien	Monthly
Brooks Equipment Company, LLC Principal Balance: 5,825,517.79	Term Loan A	LX140761	5,825,517.79	No	No	No	No	Sr. Secured	Quarterly
Capstone Logistics, LLC Principal Balance: 7,830,523.17	Term Loan B	LX141184	7,830,523.17	No	No	No	No	Sr. Secured	Quarterly
Captive Resources Midco, LLC Principal Balance: 11,620,000.00	Term Loan		11,620,000.00	No	No	No	No	Sr. Secured	Quarterly
Central Security Group, Inc. Principal Balance: 7,859,649.12	1st Lien Term Loan	LX140960	7,859,649.12	No	No	No	No	Sr. Secured	Monthly
Charter NEX US Holdings, Inc. Principal Balance: 2,661,818.18	2nd Lien Term Loan	LX142971	2,661,818.18	No	No	No	No	Second Lien	Quarterly
Colony Hardware Corporation Principal Balance: 5,939,999.72	Term Loan	LX148820	5,939,999.72	No	No	No	No	Sr. Secured	Quarterly
Confie Seguros Holding II Co. Principal Balance: 375,000.00	2nd Lien Term Loan	LX126494	375,000.00	No	No	No	No	Second Lien	Monthly

Carlyle GMS Finance MM CLO 2015-1 LLC Monthly Report as of January 25, 2017

Issuer Name	Facility Name / Ticker	Asset ID	Principal Balance	Revolver	Delayed Draw	DIP	First Lien Last Out	Seniority	Payment Frequency
DataPipe, Inc. Principal Balance: 9,750,196.59	1st Lien Term Loan	LX128590	9,750,196.59	No	No	No	No	Sr. Secured	Monthly
Dent Wizard International Corporation Principal Balance: 6,313,746.99	Term Loan	LX144637	6,313,746.99	No	No	No	No	Sr. Secured	Quarterly
Derm Growth Partners III, LLC Principal Balance: 9,751,000.00	Term Loan	LX153255	9,751,000.00	No	No	No	No	Sr. Secured	Quarterly
Direct Travel, Inc. Principal Balance: 9,476,249.99	2016 Term Loan		9,476,249.99	No	No	No	No	Sr. Secured	Quarterly
Drew Marine Partners L.P. Principal Balance: 4,000,000.00	2nd Lien Term Loan	LX133615	4,000,000.00	No	No	No	No	Second Lien	Quarterly
EIP Merger Sub, LLC Principal Balance: 500,000.00	Term Loan		500,000.00	No	No	No	Yes	Sr. Secured	Quarterly
EP Minerals, LLC Principal Balance: 7,879,093.20	1st Lien Term Loan	LX139754	7,879,093.20	No	No	No	No	Sr. Secured	Quarterly
FCX Performance, Inc. Principal Balance: 7,788,526.57	New Term Loan	LX140004	7,788,526.57	No	No	No	No	Sr. Secured	Monthly
Fleischmann's Vinegar Company, Inc. Principal Balance: 9,476,250.00	Term Loan	LX155541	9,476,250.00	No	No	No	No	Sr. Secured	Quarterly
GENEX Holdings Inc. Principal Balance: 4,200,000.05	New 1st Lien Term Loan	LX137309	4,200,000.05	No	No	No	No	Sr. Secured	Monthly
Global Software, LLC Principal Balance: 8,081,666.66	Term Loan		8,081,666.66	No	No	No	No	Sr. Secured	Monthly
Green Energy Partners/Stonewall LLC Principal Balance: 9,800,000.00	Term Loan B1 Delayed Draw Term Loan B2	LX141960 LX141961	8,300,000.00 1,500,000.00	No No	No Yes	No No	No No	Sr. Secured Sr. Secured	Quarterly Monthly
Greenway Medical Technologies, Inc.	1st Lien Term Loan	LX133320	7,659,274.23	No	No	No	No	Sr. Secured	Quarterly
Principal Balance: 7,659,274.23 Hummel Station LLC Principal Balance: 11,500,000.00	Construction Term Loan	LX148133	11,500,000.00	No	No	No	No	Sr. Secured	Monthly
Imagine! Print Solutions, Inc. Principal Balance: 1,885,750.00	Term Loan B	LX151480	1,885,750.00	No	No	No	No	Sr. Secured	Quarterly
Imperial Bag & Paper Co. LLC Principal Balance: 11,746,058.97	1st Lien Term Loan Delayed Draw Term Loan		10,748,571.53 997,487.44	No No	No Yes	No No	No No	Sr. Secured Sr. Secured	Monthly Monthly

45

Carlyle GMS Finance MM CLO 2015-1 LLC Monthly Report as of January 25, 2017

Facility Name / Ticker	Asset ID	Principal Balance	Revolver	Delayed Draw	DIP	First Lien Last Out	Seniority	Payment Frequency
Term Loan B	LX136854	11,494,124.92	No	No	No	No	Sr. Secured	Quarterly
2nd Lien Term Loan	LX136827	3,600,000.00	No	No	No	No	Second Lien	Quarterly
Term Loan B	LX145594	3,728,117.65	No	No	No	No	Sr. Secured	Quarterly
2nd Lien Term Loan	LX138064	3,600,000.00	No	No	No	No	Second Lien	Quarterly
Term Loan		3,478,125.00	No	No	No	No	Sr. Secured	Quarterly
Term Loan	LX155512	7,000,000.00	No	No	No	No	Sr. Secured	Quarterly
2015 Term Loan	LX145294	7,730,235.59	No	No	No	No	Sr. Secured	Quarterly
1st Lien Term Loan	LX132471	7,480,519.48	No	No	No	No	Sr. Secured	Quarterly
Term Loan	LX155239	7,568,904.59	No	No	No	No	Sr. Secured	Quarterly
Term Loan	LX144594	9,850,000.05	No	No	No	No	Sr. Secured	Quarterly
2020 Term Loan	LX136200	6,672,608.29	No	No	No	No	Sr. Secured	Quarterly
2015 Term Loan	LX144720	9,644,011.36	No	No	No	No	Sr. Secured	Bi-Monthly
1st Lien Term Loan	LX158294	4,000,000.00	No	No	No	No	Sr. Secured	Quarterly
Term Loan	LX142214	7,859,649.12	No	No	No	No	Sr. Secured	Quarterly
Term Loan	LX154143	9,875,250.00	No	No	No	No	Sr. Secured	Quarterly
1st Lien Term Loan		9,476,250.00	No	No	No	No	Sr. Secured	Quarterly
US Term Loan		9,476,250.00	No	No	No	No	Sr. Secured	Monthly
1 1 1 1 1 1 1 1 1 1 1 1 1 1 1 1 1 1 1	Ferm Loan B Pend Lien Term Loan Ferm Loan B Pend Lien Term Loan Ferm Loan	Term Loan B	Facility Name / Ticker Asset ID Balance Ferm Loan B LX136854 11,494,124.92 2nd Lien Term Loan LX136827 3,600,000.00 Ferm Loan B LX145594 3,728,117.65 2nd Lien Term Loan LX138064 3,600,000.00 Ferm Loan LX155512 7,000,000.00 Ferm Loan LX145294 7,730,235.59 LSt Lien Term Loan LX132471 7,480,519.48 Ferm Loan LX145239 7,568,904.59 Ferm Loan LX144594 9,850,000.05 LSt Lien Term Loan LX144720 9,644,011.36 List Lien Term Loan LX158294 4,000,000.00 List Lien Term Loan LX142214 7,859,649.12 Ferm Loan LX154143 9,875,250.00	Record Part Part	Pacifity Name / Ticker Asset ID Balance Revolver Draw	Pacifity Name / Ticker Asset ID Balance Revolver Draw DIP	Receit Name / Ticker	Pack Pack

Principal Balance: 5,841,974.24

Carlyle GMS Finance MM CLO 2015-1 LLC Monthly Report as of January 25, 2017

Issuer Name	Facility Name / Ticker	Asset ID	Principal Balance	Revolver	Delayed Draw	DIP	First Lien Last Out	Seniority	Payment Frequency
Teaching Strategies LLC Principal Balance: 7,172,350.95	Term Loan B	LX144374	7,172,350.95	No	No	No	No	Sr. Secured	Quarterly
Topps Company, Inc. (The) Principal Balance: 2,590,864.10	New Term Loan	LX132658	2,590,864.10	No	No	No	No	Sr. Secured	Quarterly
Truckpro, Inc. Principal Balance: 2,538,769.80	New Term Loan	LX131867	2,538,769.80	No	No	No	No	Sr. Secured	Monthly
Tweddle Group, Inc. Principal Balance: 5,000,000.00	2016 Term Loan	LX155528	5,000,000.00	No	No	No	No	Sr. Secured	Quarterly
U.S. Farathane, LLC Principal Balance: 962,499.96	Term Loan B2	LX152817	962,499.96	No	No	No	No	Sr. Secured	Quarterly
Vencore, Inc. Principal Balance: 6,373,095.19	1st Lien Term Loan	LX137131	6,373,095.19	No	No	No	No	Sr. Secured	Quarterly
Vetcor Professional Practices LLC Principal Balance: 9,688,072.03	Term Loan Delayed Draw Term Loan 1 Delayed Draw Term Loan 2	LX146922 LX146929	6,895,119.81 1,987,042.22 805,910.00	No No No	No Yes Yes	No No No	No No No	Sr. Secured Sr. Secured Sr. Secured	Quarterly Quarterly Quarterly
Violin Finco S.a.r.l. Principal Balance: 7,096,984.76	USD Term Loan B	LX134093	7,096,984.76	No	No	No	No	Sr. Secured	Quarterly
Vistage Worldwide, Inc Principal Balance: 9,585,661.13	Term Loan B	LX146755	9,585,661.13	No	No	No	No	Sr. Secured	Monthly
Watchfire Enterprises, Inc. Principal Balance: 3,600,000.00	2nd Lien Term Loan	LX132904	3,600,000.00	No	No	No	No	Second Lien	Quarterly
Winchester Electronics Corporation Principal Balance: 9,476,190.48	Term Loan	LX155519	9,476,190.48	No	No	No	No	Sr. Secured	Quarterly
Zest Holdings LLC	New Term Loan	LX140041	5,841,974.24	No	No	No	No	Sr. Secured	Quarterly

Limited Access 47
Structured Trust & Analytics

Carlyle GMS Finance MM CLO 2015-1 LLC Monthly Report as of January 25, 2017

Cash Transactions

Effective Date	Processed Date	Description	Transaction Type	Amount
Interest Account				
01/03/2017	01/05/2017	Berlin Packaging LLC-2014 2nd TL	LIBOR Interest	8,141.37
12/30/2016	01/05/2017	Direct Travel, Inc2016 TL	PRIME Interest	171.79
01/06/2017	01/06/2017	Emerging Markets Communications, LLC-TL	LIBOR Interest	5,073.06
01/09/2017	01/09/2017	Direct Travel, Inc2016 TL	LIBOR Interest	1,758.06
01/06/2017	01/09/2017	MSX International, IncTL	LIBOR Interest	7,858.87
01/06/2017	01/10/2017	NES Global Talent Limited-1st Ln TL	Amend Fee	18,701.20
12/30/2016	01/11/2017	Alpha Packaging, Inc-TLB2	LIBOR Interest	105,626.37
12/30/2016	01/11/2017	Dent Wizard International Corporation-TL	LIBOR Interest	30,330.15
12/30/2016	01/11/2017	Fleischmann's Vinegar Company, IncTL	LIBOR Interest	147,777.77
12/30/2016	01/11/2017	Zest Holdings LLC-NTL	LIBOR Interest	84,343.50
01/12/2017	01/12/2017	Emerging Markets Communications, LLC-TL	Up/Down transfer between MMCLO and SPV	(5,625.00)
01/12/2017	01/12/2017	Topps Company, Inc. (The)-NTL	Up/Down transfer between MMCLO and SPV	(5,034.72)
01/04/2017	01/19/2017	Audax AAMP Holdings-TL	PRIME Interest	61.99
01/17/2017	01/23/2017	Direct Travel, Inc2016 TL	LIBOR Interest	14,139.48
01/24/2017	01/24/2017	Confie Seguros Holding II Co2nd Ln TL	Subtrade Fee	(19.00)
01/12/2017	01/24/2017	Emerging Markets Communications, LLC-TL	Reversal - Up/Down transfer between MMCLO and	5,625.00
01/12/2017	01/24/2017	Topps Company, Inc. (The)-NTL	Reversal - Up/Down transfer between MMCLO and	5,034.72
12/30/2016	01/24/2017	Vetcor Professional Practices LLC-DDTL1	LIBOR Interest	14,843.61
12/30/2016	01/24/2017	Vetcor Professional Practices LLC-DDTL2	LIBOR Interest	6,020.27
01/24/2017	01/25/2017	Confie Seguros Holding II Co2nd Ln TL	Cost of Carry	10.70
01/24/2017	01/25/2017	Confie Seguros Holding II Co2nd Ln TL	Delayed Compensation	(142.36)
			Interest Account Transactions:	444,696.83
			January 05, 2017 Beginning Balance:	6,903,456.82
			January 25, 2017 Ending Balance:	7,348,153.65
Principal Account				
01/03/2017	01/05/2017	Direct Travel, Inc2016 TL	Prime Paydown	23,750.02
01/06/2017	01/06/2017	Emerging Markets Communications, LLC-TL	LIBOR Paydown	3,865,189.87
01/06/2017	01/09/2017	MSX International, IncTL	LIBOR Paydown	6,736,176.93
12/30/2016	01/11/2017	Alpha Packaging, Inc-TLB2	LIBOR Paydown	20,356.23
12/30/2016	01/11/2017	Dent Wizard International Corporation-TL	LIBOR Paydown	16,024.73
12/30/2016	01/11/2017	Imperial Bag & Paper Co. LLC-1st Lien TL	LIBOR Paydown	27,142.75
12/30/2016	01/11/2017	Imperial Bag & Paper Co. LLC-DDTL	LIBOR Paydown	2,512.56

Carlyle GMS Finance MM CLO 2015-1 LLC Monthly Report as of January 25, 2017

Cash Transactions

Effective Date	Processed Date	Description	Transaction Type	Amount
Principal Account				
42/20/2046	04/44/2047		2: 2 1	22.750.00
12/30/2016	01/11/2017	QW Holding Corporation-1st Ln TL	Prime Paydown	23,750.00
01/18/2017	01/18/2017	AmeriLife Group, LLC-2nd Ln TL	Upfront Fee (Buy)	19,800.00
01/18/2017	01/18/2017	AmeriLife Group, LLC-2nd Ln TL	Principal (Buy)	(500,000.00)
01/18/2017	01/19/2017	BAART Programs, IncTL	Upfront Fee (Buy)	(68,800.00)
01/18/2017	01/19/2017	BAART Programs, IncTL	Principal (Buy)	(4,000,000.00)
01/19/2017	01/19/2017	Confie Seguros Holding II Co2nd Ln TL	Upfront Fee (Buy)	3,400.00
01/19/2017	01/19/2017	Confie Seguros Holding II Co2nd Ln TL	Principal (Buy)	(500,000.00)
01/18/2017	01/19/2017	EIP Merger Sub, LLC-TL	Upfront Fee (Buy)	10,700.00
01/18/2017	01/19/2017	EIP Merger Sub, LLC-TL	Principal (Buy)	(500,000.00)
01/18/2017	01/19/2017	PPT Management, LLC-1st Ln TL	Upfront Fee (Buy)	13,200.00
01/18/2017	01/19/2017	PPT Management, LLC-1st Ln TL	Principal (Buy)	(4,000,000.00)
01/20/2017	01/20/2017	Tweddle Group, Inc2016 TL	Upfront Fee (Buy)	15,900.00
01/20/2017	01/20/2017	Tweddle Group, Inc2016 TL	Principal (Buy)	(3,000,000.00)
01/24/2017	01/24/2017	Metrogistics LLC-TL	Upfront Fee (Buy)	28,000.00
01/24/2017	01/24/2017	Metrogistics LLC-TL	Principal (Buy)	(4,000,000.00)
12/30/2016	01/24/2017	Vetcor Professional Practices LLC-DDTL1	LIBOR Paydown	5,017.78
12/30/2016	01/24/2017	Vetcor Professional Practices LLC-DDTL2	LIBOR Paydown	2,030.00
01/24/2017	01/25/2017	Confie Seguros Holding II Co2nd Ln TL	Principal (Sale)	125,000.00
01/24/2017	01/25/2017	Confie Seguros Holding II Co2nd Ln TL	Upfront Fee (Sale)	(937.50)
			Principal Account Transactions:	(5,631,786.63)
			January 05, 2017 Beginning Balance:	7,124,198.99
			January 25, 2017 Ending Balance:	1,492,412.36

Carlyle GMS Finance MM CLO 2015-1 LLC Monthly Report as of January 25, 2017

Risk Retention

The Originator has provided confirmation that it (i) continues to hold the Retention Securities and (ii) has not sold, hedged or otherwise mitigated its credit risk under or associated with the Retention Securities or the underlying portfolio of Collateral Obligations, in each case except to the extent permitted in accordance with the Retention Requirements.

RETENTION REQUIREMENTS

Pursuant to the Retention Undertaking Letter between, among others, the Originator and the Issuer, the Originator will hold the Retention Securities, as described below, in its capacity as an "originator" for the purposes of the Retention Requirements. Pursuant to the Retention Undertaking Letter, the Originator will undertake and agree for so long as any Notes are outstanding to:

- (a) Retain a net economic exposure in the transaction contemplated by this Offering Circular, such net economic exposure being in the form of retention of a first loss exposure pursuant to paragraph 1(d) of the AIFMD Retention Requirements, paragraph 1(d) of Article 405 of the CRR Retention Requirements and paragraph 2(d) of Article 254 of Solvency II (each such provision as in force on the Closing Date), by undertaking to acquire on the Closing Date, and to hold on an ongoing basis for so long as any Class of Securities remains Outstanding, Preferred Interests with an aggregate Dollar purchase price (calculated as of the date of issuance thereof) at least equal to the Retention Amount (the "Retention Securities");
- (b) Agree not to sell, hedge or otherwise mitigate its credit risk under or associated with the Retention Securities, except to the extent permitted by the Retention Requirements;
- (c) Subject to any regulatory requirements, agree if reasonably requested by the Issuer to provide to the Issuer, on a confidential basis, information in the possession of the Originator relating to its holding of the Retention Securities, at the cost and expense of the party seeking such information, and to the extent such information is not subject to a duty of confidentiality, at any time prior to maturity of the Securities;
- (d) Agree to confirm in writing its continued compliance with the covenants set out at paragraphs (a) and (b) above:
 - (i) Promptly upon the request of the Issuer (at the request of the Trustee, the Collateral Administrator, the Initial Purchaser or the Collateral Manager), which will notify the party making such request; and
 - (ii) To the Issuer on or before the related report determination date for the purposes of inclusion of such confirmation in each Monthly Report;
- (e) Undertake and agree that:
 - (i) In relation to every Collateral Obligation that it sells or transfers to the Issuer, it purchased or will purchase such obligation for its own account prior to selling such obligation to the Issuer; or
 - (ii) In relation to at least a portion of the Collateral Obligations that it sells or transfers to the Issuer, either it or through related entities, directly or indirectly, was involved or will be involved in the original agreement which created or will create such obligation:
- (f) Agree that it shall promptly notify the Issuer (who shall notify the Trustee, the Collateral Manager and the Collateral Administrator) if for any reason it (i) ceases to hold the Retention Securities in accordance with clause (a) above or (ii) fails to comply with the agreements and covenants (as applicable) set out in clauses (b) or (e) above in any way; and
- (g) Acknowledge and confirm that the Originator (together with the Collateral Manager) established the transaction contemplated by the Transaction Documents and appointed the Initial Purchaser to provide certain specific services in order to assist with such establishment.

Notwithstanding the foregoing, the Originator will be permitted to transfer the Retention Securities to the extent such transfer would not cause the transaction described in this Offering Circular to cease to be compliant with the Retention Requirements.

Certain fees and expenses of the Originator, including, without limitation, the legal fees and expenses of counsel to the Originator, will be paid from the proceeds received from the issuance and sale of the Securities.

STATE STREET GLOBAL SERVICES.

The Notes issued by the Issuer named below pursuant to the Indenture identified below may be beneficially owned only by Persons that (a) (i) are not U.S. persons (within the meaning of Regulation S under the United States Securities Act of 1933, as amended) and are purchasing their beneficial interest in an offshore transaction and are also Any Person that, at the time of its acquisition, purported acquisition or proposed acquisition of Securities is both a Qualified Institutional Buyer and a Qualified Purchaser or (ii) are (A) Qualified Institutional Buyers or (solely in the case of the Reinvesting Holder Notes) Accredited Investors and (B) either Qualified Purchasers or (solely in the case of the Reinvesting Holder Notes) Knowledgeable Employees (or corporations, partnerships, limited liability companies or other entities (other than trusts) each shareholder, partner, member or other equity owner of which is a Qualified Purchaser or (solely in the case of the Reinvesting Holder Notes) Knowledgeable Employees) and (b) can make the representations set forth in Section 2.5 of the Indenture or the appropriate Exhibit to the Indenture. Beneficial ownership interests in the Global Notes may be transferred only to a Person that is both a Qualified Institutional Buyer and a Qualified Purchaser and that can make the representations referred to in clause (b) of the preceding sentence. The Issuer has the right to compel any beneficial owner of an interest in Global Notes that does not meet the qualifications set forth in the preceding sentence to sell its interest in such Notes, or may sell such interest on behalf of such owner, pursuant to Section 2.11 of the Indenture.

Each Holder receiving this report agrees to keep all non-public information herein confidential and not to use such information for any purpose other than its evaluation of its investment in the Notes; *provided* that any holder may provide such information on a confidential basis to any prospective purchaser of such holder's Notes that is permitted by the terms of the Indenture to acquire such holder's Notes and that agrees to keep such information confidential in accordance with the terms of the Indenture.

References to the Indenture are to the Indenture, dated as of June 26, 2015, between Carlyle GMS Finance MM CLO 2015-1 LLC, as Issuer, and State Street Bank and Trust Company, as Trustee. Terms used above have the meanings ascribed to them in the Indenture, a copy of which may be obtained from Daniel Moore at dmoore4@statestreet.com +1 (617) 662-3307

This report is for the purposes of information only, that certain information included in the report is estimated, approximated or projected and that it is provided without any representation or warranties as to the accuracy of completeness thereof and that none of the Collateral Administrator, the Trustee, the Issuer or the Investment Manager will have any liability for estimates, approximations or projections contained therein.